

# **Lane County**

# Tax Distribution Detail

For October 01 - 31, 2022

Funds Distributed on November 14, 2022





To all Lane County Taxing Districts:

Below is a summary, and detailed documents, showing the amount paid to your district either by LGIP deposit or by ACH on November 14, 2022 for taxes collected 10/01/22 through 10/31/22.

The summary sheets are in alphabetical order however you may notice we have combined information for those of you who collect for multiple districts.

To find your detailed Fund Revenue Distribution sheet(s), please do a search (**Ctrl+F**) for your specific identifying fund-code located to the left of your district name. If you need to search for multiple districts, utilize Adobe's prior screen navigation keyboard shortcut (**Alt + Left Arrow**) which acts as a browser "back" button.

These reports are also available on our website at <a href="https://lanecounty.org/cms/One.aspx?">https://lanecounty.org/cms/One.aspx?</a>
<a href="portalId=3585881&pageId=4082568">portalId=3585881&pageId=4082568</a>

If you have any questions please contact:

- Kozue Perrault at kozue.perrault@lanecountyor.gov
- Seth Tilton at seth.tilton@lanecountyor.gov

<sup>\*</sup>Please note: Since early 2017, Lane County has posted all tax distribution reports online. Please note that Lane County will no longer be providing year end summary reports. All distribution information will be available at our website anytime. Please contact us if you need any assistance navigating to our website or obtaining your districts detailed information.



<b>Fund-Code</b> 45-4114	<u>District Name</u> Alsea School District 7J	Tax Distribution 1,749.46	CG UR Taxes	<b>Total</b> 1,749.46
60-6004	Bailey Spencer Rural Fire Protection District	20,122.37		20,122.37
45-4052 47-4521	Bethel School District Bethel School District 52 Bond	2,337,635.15 801,511.71		2,337,635.15 801,511.71
45-4090	Blachly School District	45,251.12		45,251.12
67-6705	Blue River Water District	2,572.20		2,572.20
50-5005	City of Coburg	113,734.63		113,734.63
50-5006	Coburg Urban Renewal	54,758.36		54,758.36
50-5010	City of Cottage Grove	703,454.55	0.32	703,454.87
50-5015 50-5160	City of Creswell Creswell Urban Renewal	148,789.42 10,281.30		148,789.42 10,281.30
50-5030 50-5031	City of Eugene Eugene Urban Renewal Downtown	17,751,214.96 351,372.30		17,751,214.96 351,372.30
50-5033	Eugene Urban Renewal Riverfront	430,972.59		430,972.59
50-5035	City of Florence	383,260.42		383,260.42
50-5040	City of Junction City	409,049.08		409,049.08
50-5045	City of Lowell	23,489.22		23,489.22
50-5050	City of Oakridge	157,215.75		157,215.75
50-5055 50-5057 50-5056 81-8101 81-8102	City of Springfield Glenwood Urban Renewal Dist. Springfield Downtown UR LC Metropolitan WW Service District LANE COUNTY MWWSDIL	4,861,557.82 189,429.66 203,303.59 1.91 0.14		4,861,557.82 189,429.66 203,303.59 1.91 0.14
50-5060	City of Veneta	240,019.79		240,019.79
50-5065	City of Westfir	18,599.89		18,599.89
60-6008 62-6008	Coburg Rural Fire Protection District Coburg Rural Fire Protection District - BOND	97,612.72 2.57		97,612.72 2.57
45-4040	Creswell School District 40	690,443.33		690,443.33
67-6707	Creswell Water Control District	684.31		684.31
45-4066	Crow-Applegate-Lorane School District 66	262,300.64		262,300.64
05-0000	Lane Education Service District	1,057,867.40	0.01	1,057,867.41
45-4071	Lowell School District 71	216,503.89		216,503.89
45-4079	Marcola School District 79J	181,786.96		181,786.96
68-9010	Dearborn Island Water Control	1.57		1.57
60-6020	Dexter Rural Fire Protection District	65,554.14		65,554.14



Fund-Code	<u>District Name</u>	Tax Distribution	CG UR Taxes	<u>Total</u>
74-0000	Dexter Sanitary Dist.	1,906.24		1,906.24
60-6028	Eugene Rural Fire Protection District	55,171.29		55,171.29
45-4004	Eugene School District 4J	18,314,875.00		18,314,875.00
69-6925	Fern Ridge Library District	101,569.72		101,569.72
45-4028	Fern Ridge School District 28J	958,113.54		958,113.54
68-6830	Fertile District Improvement	1.47		1.47
50-5043	Florence Urban Renewak	95,837.72		95,837.72
67-6710	Glenwood Water District	23,005.69		23,005.69
60-6032	Goshen Rural Fire Protection District	78,610.13		78,610.13
60-6048	Pleasant Hill Rural Fire Protection District	58,338.68		58,338.68
45-4155 47-4111 45-4055	Harrisburg School District 7 HARRISBURG SCHOOL DISTRICT Harrisburg School District/Wyatt BOND	25,736.04 8,411.37 0.02		25,736.04 8,411.37 0.02
60-6034	Hazeldell Fire District	22,677.11		22,677.11
67-6715	Heceta Water District	1.48		1.48
60-6036	Junction City Rural Fire Protection District	197,869.20		197,869.20
45-4069	Junction City School District 69	1,001,275.10		1,001,275.10
68-6835 68-6836	Junction City Water Control District Junction City Water Control District-SPECIAL	41,594.43 5,171.12		41,594.43 5,171.12
60-6039	Lake Creek Rural Fire Protection District	17,280.32		17,280.32
48-4180	Lane Community College	4,540,457.76	0.04	4,540,457.80
24-1789 24-1900 290-1706 36-1706	LANE COUNTY General Fund LANE COUNTY General Fund (Late file penal Lane County Local Option Lane County General Obligation Bonds	6,124,955.87 62,571.38 2,659,874.72 61.10	0.07	6,124,955.94 62,571.38 2,659,874.72 61.11
56-0000 56-0001 24-1000 24-1001 24-0000	CAFR Interest Tier 1 CAFR Interest Tier 2 PREPAYMENTS REFUNDS & OVER/SHORT LC - REVENUE	31,948.88 10,919.53 -567,466.98 -20,542.99 5,919.73	0.01	31,948.88 10,919.53 -567,466.98 -20,542.99 5,919.73
24-0109	Lane County Misc Fees	3,061.68		3,061.68
60-6040 60-6030	Lane Fire Authority Lane County Fire District #1	800,814.33 48.41		800,814.33 48.41
69-6950	Lane Library District	61,774.07		61,774.07
45-4143 45-4165	Lincoln County School District 143 Lincoln County School District 165	34,503.43 0.04		34,503.43 0.04



Fund-Code	<u>District Name</u>	Tax Distribution	CG UR Taxes Total
45-4170	Linn-Benton-Lincoln ESD	4,241.89	4,241.89
60-6042	Lorane Rural Fire Protection District	15,270.87	15,270.87
60-6044	Lowell Rural Fire Protection District	73,731.69	73,731.69
60-6060	Mapleton Fire Department	12,719.12	12,719.12
45-4032	Mapleton School District 32	123,773.26	123,773.26
67-6725	Marcola Water District	1,824.53	1,824.53
60-6072 62-6072	McKenzie Fire & Rescue McKenzie Fire & Rescue BOND	205,880.28 0.01	205,880.28 0.01
67-6727	McKenzie Palisades Water Supply Corp	881.04	881.04
45-4068	McKenzie School District 68	231,472.83	231,472.83
60-6045	Mohawk Valley Rural Fire Protection District	114,657.93	114,657.93
60-6046	Monroe Rural Fire Protection District	4,174.16	4,174.16
45-4102	Monroe School District 1J	10,960.44	10,960.44
45-4076	Oakridge School District 76	232,544.42	232,544.42
55-0000 55-0001 55-0002 55-0003	Oregon Dept. of Forestry Oregon Dept. of Forestry Oregon Dept. of Forestry Oregon Dept. of Forestry	36,396.81 41,759.05 69,409.24 79,837.83	36,396.81 41,759.05 69,409.24 79,837.83
57-0000	Manufactured Structure Ombudsman Fee	6,128.14	6,128.14
242-5766	Lane County Ext Svc Local Option - OSU	135,251.70	135,251.70
45-4001	Pleasant Hill School District 1	638,120.55	638,120.55
75-0000	Port of Siuslaw	46,517.38	46,517.38
67-6735	Rainbow Water & Fire District	212,503.07	212,503.07
70-7010	River Road Park & Rec District	271,389.90	271,389.90
68-6845	River Road Water Control Subdistrict 1	1,906.30	1,906.30
67-6740	River Road Water District	141,573.11	141,573.11
60-6052	Santa Clara Rural Fire Protection District	149,007.16	149,007.16
67-6900	Shangri La Water District	7,611.01	7,611.01
69-6975	Siuslaw Public Library District	143,198.69	143,198.69
60-6056	Siuslaw Rural Fire Protection District	384,552.59	384,552.59
45-4097	Siuslaw School District 97J	1,250,876.81	1,250,876.81
60-6065 60-6064	South Lane Co. Fire & Rescue South Lane Co. Fire Protection District	445,375.42 0.71	445,375.42 0.71



<b>Fund-Code</b> 60-6012	<u>District Name</u> South Lane Co. Fire & Rescue(Creswell RFPD)	Tax Distribution 0.55	CG UR Taxes 0.34	<b>Total</b> 0.89
45-4045	South Lane School District 45J	1,443,893.70	0.05	1,443,893.75
45-4019	Springfield School District 19	4,827,413.22		4,827,413.22
60-6068	Swisshome Deadwood Rural Fire Protection Dis	11,006.93		11,006.93
60-6075	Upper McKenzie Rural Fire Protection District	30,406.36		30,406.36
68-6885	Upper Willamette Soil and Water District	308,727.17		308,727.17
50-5061	Veneta Urban Renewal Agency	119,880.75		119,880.75
65-0000	Western Lane Ambulance District	225,240.89		225,240.89
60-6080	Willakenzie Rural Fire Protection District	80,409.54		80,409.54
70-7020	Willamalane Park & Rec District	1,578,335.09		1,578,335.09
60-6084	Zumwalt Rural Fire Protection District	44,828.32		44,828.32
<u>Total</u>	\$	80,352,142.01	\$ 0.84 \$	80,352,142.85

Amount to be Distributed

Current Pay Period	\$ 0.84

No Row River Urban Renewal

# **City of Cottage Grove Urban Renewal Distribution**

Taxing District		Percent of Total	·	Amount istributed
Lane County	24-1789	7.7604103%	\$	0.07
Lane County Bond	24-1709	0.9488338%		0.01
City of Cottage Grove	50-5010	37.6645500%		0.32
Lane Community College	48-4180	3.7800708%		0.03
LCC Bond	40-4100	1.5868848%		0.01
Lane ESD	05-0000	1.3628038%		0.01
South Lane School Dist.	45-4045	29.0218586%		0.24
South Lane SD Bond	45-4045	11.5642936%		0.10
South Lane RFPD	60-6065	6.3102943%		0.05
			\$	0.84

Any amount collected for the Row River Urban Renewal that pertains to your district Has been added to the Fund Revenue Distribution for your LGP or Bank Deposit Total.



District Fur	nd Account	Description	Year	Period Revenue
LANE COUN	тү			
24-	1789 LANE COUNTY			
	24-1789-27101	Revenue	2022	\$6,067,193.13
			2021	\$29,150.24
			2020	\$7,156.73
			2019	\$4,123.04
			2018	\$978.14
			2017	\$421.62
			2016	\$186.69
			2015	\$20.10
			2014	\$17.13
			2013	\$35.00
			2012	\$22.56
			2011	\$15.01
			2010	\$14.33
			2009	\$29.91
			2008	\$33.18
			2007	\$33.07
			2006	\$16.00
			2005	\$12.43
			2004	\$12.37
			2002	\$0.12
			2000	\$8.86
	04.4700.07400		1999	\$6.54
	24-1789-27102	Interest Revenue	2021	\$2,139.36
			2020	\$1,400.00
			2019	\$1,301.20
			2018	\$436.49
			2017	\$264.06
			2016	\$118.41
			2015	\$15.04 \$14.70
			2014 2013	\$14.70
				\$33.95
			2012 2011	\$24.50 \$17.89
			2010	\$18.69
			2009	\$42.58
			2009	\$51.06
			2007	\$51.00 \$54.42
			2006	\$28.21
			2005	\$23.31
			2003	\$24.56
			2002	\$0.27
			2002	\$21.81
			1999	\$16.47
	24-1789-27103	Refund Interest Revenue	2022	(\$368.69)
	24-1789-27203	In Lieu Of	2022	\$9,791.38
			Fund Total:	\$6,124,955.87
24-	1900 LATE FILING PENALTIES	_		<b></b>
	24-1900-27101	Revenue	2022	\$62,145.02
			2021	\$253.97
			2020	\$72.15
			2019	\$35.95



# LANE COUNTY

District	Fund	Account	Description	Year	Period Revenue
		24-1900-27101	Revenue	2018	\$7.94
				2017	\$3.00
				2016	\$1.40
				2015	\$0.14
				2014	\$0.12
				2013	\$0.24
				2012	\$0.14
				2011	\$0.12
				2010	\$0.12
				2009	\$0.27
				2008	\$0.28
				2007	\$0.28
				2006	\$0.20 \$0.12
				2005	\$0.10
		04 4000 07400	Internat December	2004	\$0.09
		24-1900-27102	Interest Revenue	2021	\$18.61
				2020	\$14.11
				2019	\$11.34
				2018	\$3.55
				2017	\$1.88
				2016	\$0.89
				2015	\$0.11
				2014	\$0.11
				2013	\$0.24
				2012	\$0.17
				2011	\$0.16
				2010	\$0.17
				2009	\$0.40
				2008	\$0.45
				2007	\$0.47
				2006	\$0.21
				2005	\$0.20
				2004	\$0.18
		24-1900-27103	Refund Interest Revenue	2022	(\$3.32)
		24 1000 27 100	reduit interest revenue		
	242-57	66015 LANE COUNTY EXT SVC	LOCAL OPTION	Fund Total:	\$62,571.38
	242-37	242-5766015-27101	Revenue	2022	\$134,151.83
			. 1010.100	2021	\$643.40
				2020	\$84.71
				2019	\$48.80
				2019	\$11.55
				2017	\$4.99
		0.40 5700045 07400		2016	\$2.21
		242-5766015-27102	Interest Revenue	2021	\$47.22
				2020	\$16.58
				2019	\$15.42
				2018	\$5.16
				2017	\$3.14
				2016	\$1.41
		242-5766015-27103	Refund Interest Revenue	2022	(\$5.82
		242-5766015-27203	In Lieu Of	2022	\$221.10
				Fund Total:	\$135,251.70





District Fund	Account	Description	Year	Period Revenue
	290-1706-27101	Revenue	2022	\$2,635,125.52
			2021	\$12,638.14
			2020	\$3,106.41
			2019	\$1,788.40
			2018	\$397.13
			2017	\$126.53
			2016	\$55.94
			2015	\$8.68
			2014	\$7.36
			2013	\$14.89
	290-1706-27102	Interest Revenue	2021	\$927.52
			2020	\$607.70
			2019	\$564.43
			2018	\$177.20
			2017	\$79.25
			2016	\$35.49
			2015	\$6.48
			2014	\$6.32
			2013	\$14.46
	290-1706-27103	Refund Interest Revenue	2022	(\$155.96)
	290-1706-27203	In Lieu Of	2022	\$4,342.83
			Fund Total:	\$2,659,874.72
36-1706		Davianus	2014	<b>C4.44</b>
	36-1706-27101	Revenue	2014	\$1.41
			2013	\$2.97
			2012	\$1.95
			2011	\$1.37
			2010	\$1.26
			2009	\$2.74
			2008	\$3.16
			2007	\$3.17
			2006	\$1.63
			2005	\$1.26
			2004	\$1.27
			2002	\$0.02
			2000	\$1.18
	20 4700 27402	Interest Devenue	1999	\$1.00
	36-1706-27102	Interest Revenue	2014	\$1.21
			2013	\$2.88
			2012	\$2.14
			2011	\$1.60
			2010 2009	\$1.65
			2009	\$3.93
			2008	\$4.86
			2008 2007	\$4.86 \$5.22
			2008 2007 2006	\$4.86 \$5.22 \$2.88
			2008 2007 2006 2005	\$4.86 \$5.22 \$2.88 \$2.37
			2008 2007 2006 2005 2004	\$4.86 \$5.22 \$2.88 \$2.37 \$2.51
			2008 2007 2006 2005 2004 2002	\$4.86 \$5.22 \$2.88 \$2.37 \$2.51 \$0.04
			2008 2007 2006 2005 2004 2002 2000	\$4.86 \$5.22 \$2.88 \$2.37 \$2.51 \$0.04 \$2.92
			2008 2007 2006 2005 2004 2002	\$4.86 \$5.22 \$2.88 \$2.37 \$2.51 \$0.04



District Total:		\$8,982,714.77
Totals by Year:	2022	\$8,912,437.02
	2021	\$45,818.46
	2020	\$12,458.39
	2019	\$7,888.58
	2018	\$2,017.16
	2017	\$904.47
	2016	\$402.44
	2015	\$50.55
	2014	\$48.36
	2013	\$104.63
	2012	\$51.46
	2011	\$36.15
	2010	\$36.22
	2009	\$79.83
	2008	\$92.99
	2007	\$96.63
	2006	\$49.05
	2005	\$39.67
	2004	\$40.98
	2002	\$0.45
	2000	\$34.77
	1999	\$26.51



#### Fund Revenue Distribution For Period

From 10-01-2022 To 10-31-2022

District	Fund	Account	Description	Year	Period Revenue
LANE C	OUNTY	- MISCELLANEOUS REVENUE			
	01-900				
		01-9000-27101-011	Prepay Suspense	2022	\$7,506.93
		01-9000-27101-020	Prepay Exempt Transfer	2022	(\$8,724.07)
		01-9000-27101-022	Prepay Personal	2022	(\$6,171.44)
		01-9000-27101-023	Prepay Manufactured Structure	2022	(\$72,639.86)
		01-9000-27101-024	Prepay Plat	2022	(\$292,232.07)
		01-9000-27101-025	Prepay Farm Deferrals	2022	(\$105,973.28)
		01-9000-27101-032	Prepay Forest	2022	(\$4,302.12)
		01-9000-27101-033	Prepay Clerical Error	2022	(\$84,931.07)
	4004	DEFLINDS & OVED/OUGHT		Fund Total:	(\$567,466.98)
	1001	REFUNDS & OVER/SHORT	Occasional Object	0000	<b>#470.00</b>
		01-0000-11002	Over and Short	2022	\$178.06
		01-0000-27105	Refund	2022	(\$20,721.05)
	24.000	OO LO DEVENUE		Fund Total:	(\$20,542.99)
	24-000	00 LC - REVENUE 24-0000-27101	Revenue	2021	\$354.87
		24-0000-27101	Revenue	2021	
				2019	\$100.00 \$80.00
				2019	
				2018	\$1,200.40 \$1,885.80
				2017	\$1,865.80 \$57.50
				2016	\$20.00
				2015	
					\$20.00
				2013	\$40.00
				2012 2011	\$60.00
				2011	\$20.00
					\$20.00
				2009 2008	\$80.00 \$30.00
				2007	\$15.00 \$30.00
				2006	\$30.00
				2005	\$15.00 \$45.00
		24-2710450-46652	Warrant Boografing Ego Boyonua	2004 2021	\$15.00 \$567.80
		24-27 10430-40032	Warrant Recording Fee Revenue	2021	\$160.00
				2019	\$128.00 \$64.00
				2018 2017	\$96.00
				2016	\$91.99
				2015 2014	\$32.00 \$32.00
				2014	\$64.00
				2013	\$96.00
				2011 2010	\$32.00 \$32.00
				2010	\$32.00 \$128.00
				2009	\$128.00 \$64.00
		24-2710460-46652	HCSD Recording Fee Revenue	2016	\$60.37
		Z4-Z1 10400-4000Z	TICSD Recording Fee Revenue		
				2015	\$21.00 \$21.00
				2014	\$21.00 \$42.00
				2013	\$42.00 \$48.00
				2012	\$48.00





# Fund Revenue Distribution For Period

From 10-01-2022 To 10-31-2022

OREGON	-		From 10-01-2022 To 10-31-2022		
District	Fund	Account	Description	Year	Period Revenue
		24-2710460-46652	HCSD Recording Fee Revenue	2011	\$16.00
				2010	\$16.00
				2009	\$64.00
				Fund Total:	\$5,919.73
	24-0109	LC - MISC FEES			
		24-0109-43350-020	Late Filing Fees	2022	\$961.68
		24-0109-43370-040	Foreclosure Fee	2018	\$100.00
				2017	\$1,125.00
		24-0109-44450-020	Public Information(PTM)	2022	\$430.00
		24-0109-44450-080	Public Information(Appraisal)	2022	\$170.00
		24-0109-46684-020	AT Application Fee	2022	\$100.00
		24-0109-48985-040	Bank Return Item Fee	2022	\$35.00
				2021	\$105.00
				2020	\$0.00
				2019	\$35.00
				Fund Total:	\$3,061.68
				District Total:	(\$579,028.56)
				Totals by Year: 2022	(\$586,313.29)
				2021	\$1,027.67
				2020	\$260.00
				2019	\$243.00
				2018	\$1,364.40
				2017	\$3,106.80
				2016	\$209.86
				2015	\$73.00
				2014	\$73.00
				2013	\$146.00
				2012	\$204.00
				2011	\$68.00
				2010	\$68.00
				2009	\$272.00
				2009	\$94.00
				2008	\$15.00
				2006	\$30.00
				2005	\$15.00

\$15.00

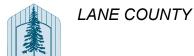
2004



District	Fund	Account	Description	Year	Period Revenue
STATE (	OF OREG	ON			
	56-0000	CAFR INTEREST TIER 1			
		56-0000-27102	Interest Revenue	2021	\$11,892.66
				2020	\$7,541.66
				2019	\$6,862.54
				2018	\$1,922.44
				2017	\$1,063.95
				2016	\$636.13
				2015	\$80.53
				2014	\$79.56
				2013	\$182.31
				2012	\$124.57
				2011	\$92.25
				2010	\$97.63
				2009	\$226.80
				2008	\$266.51
				2007	\$281.47
				2006	\$149.83
				2005	\$124.25
				2004	\$129.31
				2002	\$1.45
				2000	\$110.36
				1999	\$82.67
				Fund Total:	\$31,948.88
	56-0001				
		56-0001-27102	Interest Revenue	2021	\$4,076.42
				2020	\$2,535.09
				2019	\$2,336.45
				2018	\$670.21
				2017	\$375.21
				2016	\$219.86
				2015	\$27.65
				2014	\$27.29
				2013	\$63.27
				2012	\$44.77
				2011	\$32.55
				2010	\$34.67
				2009	\$79.62
				2008	\$91.00
				2007	\$96.14
				2006	\$52.27
				2005	\$44.21
				2004	\$46.65
				2002	\$0.47
				2000	\$37.15
				1999	\$28.58
				Fund Total:	\$10,919.53



Distric	t Total:	\$42,868.41
Totals by Year:	2021	\$15,969.08
	2020	\$10,076.75
	2019	\$9,198.99
	2018	\$2,592.65
	2017	\$1,439.16
	2016	\$855.99
	2015	\$108.18
	2014	\$106.85
	2013	\$245.58
	2012	\$169.34
	2011	\$124.80
	2010	\$132.30
	2009	\$306.42
	2008	\$357.51
	2007	\$377.61
	2006	\$202.10
	2005	\$168.46
	2004	\$175.96
	2002	\$1.92
	2000	\$147.51
	1999	\$111.25



District	Fund	Account	Description	Year	Period Revenue
CITY OF	COBUR	G			
	50-500	5 CITY OF COBURG			
		50-5005-27101	Revenue	2022	\$112,883.57
				2021	\$545.66
				2020	\$133.98
				2019	\$75.25
				2018	\$16.52
				2017	\$6.75
				2016	\$2.99
				2015	\$0.33
				2014	\$0.22
				2013	\$0.47
				2012	\$0.36
				2011	\$0.24
				2010	\$0.23
				2009	\$0.47
				2008	\$0.57
				2007	\$0.56
				2006	\$0.27
				2005	\$0.22
				2004	\$0.21
				2000	\$0.14
				1999	\$0.11
		50-5005-27102	Interest Revenue	2021	\$25.74
				2020	\$17.26
				2019	\$15.72
				2018	\$5.24
				2017	\$3.06
				2016	\$1.22
				2015	\$0.15
				2014	\$0.12
				2013	\$0.29
				2012	\$0.25
				2011	\$0.19
				2010	\$0.20
				2009	\$0.44
				2008	\$0.56
				2007	\$0.59
				2006	\$0.32
				2005	\$0.27
				2004	\$0.27
				2000	\$0.22
				1999	\$0.17
		50-5005-27103	Refund Interest Revenue	2022	(\$6.77)
				Fund Total:	\$113,734.63



District Total:		\$113,734.63
Totals by Year:	2022	\$112,876.80
	2021	\$571.40
	2020	\$151.24
	2019	\$90.97
	2018	\$21.76
	2017	\$9.81
	2016	\$4.21
	2015	\$0.48
	2014	\$0.34
	2013	\$0.76
	2012	\$0.61
	2011	\$0.43
	2010	\$0.43
	2009	\$0.91
	2008	\$1.13
	2007	\$1.15
	2006	\$0.59
	2005	\$0.49
	2004	\$0.48
	2000	\$0.36
	1999	\$0.28



District	Fund	Account	Description	Year	Period Revenue
CITY OF	COTTAC	GE GROVE			
	50-5010	CITY OF COTTAGE GROVE			
		50-5010-27101	Revenue	2022	\$693,270.16
				2021	\$3,330.77
				2020	\$811.28
				2019	\$464.67
				2018	\$110.13
				2017	\$47.47
				2016	\$21.16
				2015	\$2.28
				2014	\$1.95
				2013	\$3.99
				2012	\$2.57
				2011	\$1.77
				2010	\$1.69
				2009	\$3.45
				2008	\$3.86
				2007	\$3.84
				2006	\$1.80
				2005	\$1.42
				2004	\$1.25
				2002	\$0.01
				2000	\$0.93
				1999	\$0.70
		50-5010-27102	Interest Revenue	2021	\$157.05
				2020	\$104.46
				2019	\$97.01
				2018	\$34.79
				2017	\$21.54
				2016	\$8.63
				2015	\$1.09
				2014	\$1.08
				2013	\$2.48
				2012	\$1.80
				2011	\$1.37
				2010	\$1.41
				2009	\$3.15
				2008	\$3.82
				2007	\$4.06
				2006	\$2.04
				2005	\$1.70
				2004	\$1.59
				2002	\$0.02
				2000	\$1.46
				1999	\$1.15
		50-5010-27103	Refund Interest Revenue	2022	(\$41.83)
		50-5010-27203	In Lieu Of	2022	\$4,957.53
				Fund Total:	\$703,454.55



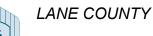
Distric	t Total:	\$703,454.55
Totals by Year:	2022	\$698,185.86
	2021	\$3,487.82
	2020	\$915.74
	2019	\$561.68
	2018	\$144.92
	2017	\$69.01
	2016	\$29.79
	2015	\$3.37
	2014	\$3.03
	2013	\$6.47
	2012	\$4.37
	2011	\$3.14
	2010	\$3.10
	2009	\$6.60
	2008	\$7.68
	2007	\$7.90
	2006	\$3.84
	2005	\$3.12
	2004	\$2.84
	2002	\$0.03
	2000	\$2.39
	1999	\$1.85



District	Fund	Account	Description	Year	Period Revenue
CITY OF	CRESW	ELL			
	50-5015	CITY OF CRESWELL			
		50-5015-27101	Revenue	2022	\$146,108.38
				2021	\$705.71
				2020	\$174.13
				2019	\$101.26
				2018	\$23.76
				2017	\$10.08
				2016	\$4.46
				2015	\$0.47
				2014	\$0.40
				2013	\$0.83
				2012	\$0.53
				2011	\$0.35
				2010	\$0.33
				2009	\$0.67
				2008	\$0.74
				2007	\$0.71
				2006	\$0.33
				2005	\$0.25
				2004	\$0.22
				2000	\$0.13
				1999	\$0.09
		50-5015-27102	Interest Revenue	2021	\$33.28
				2020	\$22.45
				2019	\$21.16
				2018	\$7.50
				2017	\$4.58
				2016	\$1.82
				2015	\$0.23
				2014	\$0.22
				2013	\$0.52
				2012	\$0.38
				2011	\$0.27
				2010	\$0.28
				2009	\$0.62
				2008	\$0.73
				2007	\$0.75
				2006	\$0.37
				2005	\$0.30
				2004	\$0.28
				2000	\$0.19
				1999	\$0.14
		50-5015-27103	Refund Interest Revenue	2022	(\$8.95)
		50-5015-27203	In Lieu Of	2022	\$1,568.47
				Fund Total:	\$148,789.42



Distric	t Total:	\$148,789.42
Totals by Year:	2022	\$147,667.90
	2021	\$738.99
	2020	\$196.58
	2019	\$122.42
	2018	\$31.26
	2017	\$14.66
	2016	\$6.28
	2015	\$0.70
	2014	\$0.62
	2013	\$1.35
	2012	\$0.91
	2011	\$0.62
	2010	\$0.61
	2009	\$1.29
	2008	\$1.47
	2007	\$1.46
	2006	\$0.70
	2005	\$0.55
	2004	\$0.50
	2000	\$0.32
	1999	\$0.23



District	Fund	Account	Description	Year	Period Revenue
CITY OF	EUGEN	E			
	50-5030	CITY OF EUGENE			
		50-5030-27101	Revenue	2022	\$17,596,260.54
				2021	\$85,823.68
				2020	\$21,120.46
				2019	\$12,114.28
				2018	\$2,897.09
				2017	\$1,218.91
				2016	\$542.20
				2015	\$58.14
				2014	\$49.05
				2013	\$100.94
				2012	\$65.24
				2011	\$43.26
				2010	\$42.74
				2009	\$90.68
				2008	\$92.34
				2007	\$93.92
				2006	\$49.97
				2005	\$40.19
				2004	\$40.46
				2002	\$0.50
				2000	\$25.18
				1999	\$18.08
		50-5030-27102	Interest Revenue	2021	\$4,047.26
				2020	\$2,720.14
				2019	\$2,529.20
				2018	\$915.11
				2017	\$553.22
				2016	\$220.81
				2015	\$27.88
				2014	\$27.01
				2013	\$62.78
				2012	\$45.17
				2011	\$32.98
				2010	\$35.73
				2009	\$82.80
				2008	\$91.78
				2007	\$99.11
				2006	\$56.46
				2005	\$48.35
				2004	\$51.54
				2002	\$0.50
				2000	\$39.67
				1999	\$29.14
		50-5030-27103	Refund Interest Revenue	2022	(\$1,084.35)
		50-5030-27203	In Lieu Of	2022	\$19,794.82
				Fund Total:	\$17,751,214.96



Distric	t Total:	\$17,751,214.96
Totals by Year:	2022	\$17,614,971.01
	2021	\$89,870.94
	2020	\$23,840.60
	2019	\$14,643.48
	2018	\$3,812.20
	2017	\$1,772.13
	2016	\$763.01
	2015	\$86.02
	2014	\$76.06
	2013	\$163.72
	2012	\$110.41
	2011	\$76.24
	2010	\$78.47
	2009	\$173.48
	2008	\$184.12
	2007	\$193.03
	2006	\$106.43
	2005	\$88.54
	2004	\$92.00
	2002	\$1.00
	2000	\$64.85
	1999	\$47.22



District	Fund	Account	Description	Year	Period Revenue
CITY OF	FLORE	NCE			
	50-5035	CITY OF FLORENCE			
		50-5035-27101	Revenue	2022	\$378,747.63
				2021	\$1,901.42
				2020	\$469.05
				2019	\$270.46
				2018	\$64.10
				2017	\$27.89
				2016	\$12.44
				2015	\$1.34
				2014	\$1.22
				2013	\$2.65
				2012	\$1.47
				2011	\$1.00
				2010	\$1.10
				2009	\$2.27
				2008	\$2.53
				2007	\$2.49
				2006	\$1.22
				2005	\$0.94
				2004	\$0.93
				2002	\$0.01
				2000	\$0.70
				1999	\$0.57
		50-5035-27102	Interest Revenue	2021	\$89.66
				2020	\$60.42
				2019	\$56.49
				2018	\$20.25
				2017	\$12.67
				2016	\$5.07
				2015	\$0.65
				2014	\$0.68
				2013	\$1.65
				2012	\$1.04
				2011	\$0.79
				2010	\$0.92
				2009	\$2.07
				2008	\$2.48
				2007	\$2.64
				2006	\$1.38
				2005	\$1.12
				2004	\$1.18
				2002	\$0.01
				2000	\$1.09
				1999	\$0.92
		50-5035-27103	Refund Interest Revenue	2022	(\$24.15)
		50-5035-27203	In Lieu Of	2022	\$1,507.96
				Fund Total:	\$383,260.42



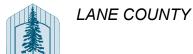
Distric	t Total:	\$383,260.42
Totals by Year:	2022	\$380,231.44
	2021	\$1,991.08
	2020	\$529.47
	2019	\$326.95
	2018	\$84.35
	2017	\$40.56
	2016	\$17.51
	2015	\$1.99
	2014	\$1.90
	2013	\$4.30
	2012	\$2.51
	2011	\$1.79
	2010	\$2.02
	2009	\$4.34
	2008	\$5.01
	2007	\$5.13
	2006	\$2.60
	2005	\$2.06
	2004	\$2.11
	2002	\$0.02
	2000	\$1.79
	1999	\$1.49



District	Fund	Account	Description	Year	Period Revenue
CITY OF	JUNCTI	ON CITY			
	50-5040	CITY OF JUNCTION CITY			
		50-5040-27101	Revenue	2022	\$403,619.75
				2021	\$1,978.33
				2020	\$468.01
				2019	\$272.60
				2018	\$62.62
				2017	\$26.29
				2016	\$11.56
				2015	\$1.24
				2014	\$1.05
				2013	\$2.13
				2012	\$1.35
				2011	\$0.89
				2010	\$0.85
				2009	\$1.73
				2008	\$1.91
				2007	\$1.76
				2006	\$0.85
				2005	\$0.67
				2004	\$0.67
				2000	\$0.49
				1999	\$0.35
		50-5040-27102	Interest Revenue	2021	\$93.30
				2020	\$60.24
				2019	\$56.91
				2018	\$19.78
				2017	\$11.94
				2016	\$4.72
				2015	\$0.59
				2014	\$0.58
				2013	\$1.33
				2012	\$0.95
				2011	\$0.68
				2010	\$0.71
				2009	\$1.58
				2008	\$1.83
				2007	\$1.86
				2006	\$0.96
				2005	\$0.80
				2004	\$0.84
				2002	\$0.01
				2002	\$0.76
				1999	\$0.57
		50-5040-27103	Refund Interest Revenue	2022	(\$24.43)
		50-5040-27203	In Lieu Of	2022	\$2,357.47
				Fund Total:	\$409,049.08



Distric	t Total:	\$409,049.08
Totals by Year:	2022	\$405,952.79
	2021	\$2,071.63
	2020	\$528.25
	2019	\$329.51
	2018	\$82.40
	2017	\$38.23
	2016	\$16.28
	2015	\$1.83
	2014	\$1.63
	2013	\$3.46
	2012	\$2.30
	2011	\$1.57
	2010	\$1.56
	2009	\$3.31
	2008	\$3.74
	2007	\$3.62
	2006	\$1.81
	2005	\$1.47
	2004	\$1.51
	2002	\$0.01
	2000	\$1.25
	1999	\$0.92



District	Fund	Account	Description	Year	Period Revenue
CITY OF	LOWEL	L			
	50-5045				
		50-5045-27101	Revenue	2022	\$23,315.66
				2021	\$115.24
				2020	\$24.59
				2019	\$14.33
				2018	\$3.38
				2017	\$1.46
				2016	\$0.66
				2015	\$0.06
				2014	\$0.05
				2013	\$0.12
				2012	\$0.07
				2011	\$0.05
				2010	\$0.05
				2009	\$0.11
				2008	\$0.10
				2007	\$0.11
				2006	\$0.05
				2005	\$0.04
				2004	\$0.03
				2000	\$0.03
				1999	\$0.02
		50-5045-27102	Interest Revenue	2021	\$5.43
				2020	\$3.16
				2019	\$3.00
				2018	\$1.06
				2017	\$0.67
				2016	\$0.27
				2015	\$0.03
				2014	\$0.03
				2013	\$0.07
				2012	\$0.04
				2011	\$0.04
				2010	\$0.04
				2009	\$0.09
				2008	\$0.10
				2007	\$0.11
				2006	\$0.06
				2005	\$0.04
				2004	\$0.05
				2000	\$0.04
				1999	\$0.03
		50-5045-27103	Refund Interest Revenue	2022	(\$1.35)
				Fund Total:	\$23,489.22



Distric	t Total:	\$23,489.22
Totals by Year:	2022	\$23,314.31
	2021	\$120.67
	2020	\$27.75
	2019	\$17.33
	2018	\$4.44
	2017	\$2.13
	2016	\$0.93
	2015	\$0.09
	2014	\$0.08
	2013	\$0.19
	2012	\$0.11
	2011	\$0.09
	2010	\$0.09
	2009	\$0.20
	2008	\$0.20
	2007	\$0.22
	2006	\$0.11
	2005	\$0.08
	2004	\$0.08
	2000	\$0.07
	1999	\$0.05



District	Fund	Account	Description	Year	Period Revenue
CITY OF	OAKRIE	)GE			
	50-5050				
		50-5050-27101	Revenue	2022	\$156,045.55
				2021	\$742.84
				2020	\$181.36
				2019	\$105.38
				2018	\$24.70
				2017	\$10.72
				2016	\$4.75
				2015	\$0.50
				2014	\$0.47
				2013	\$0.98
				2012	\$0.62
				2011	\$0.42
				2010	\$0.41
				2009	\$0.85
				2008	\$0.93
				2007	\$0.91
				2006	\$0.45
				2005	\$0.35
				2004	\$0.36
				2000	\$0.28
				1999	\$0.21
		50-5050-27102	Interest Revenue	2021	\$35.03
				2020	\$23.34
				2019	\$22.01
				2018	\$7.81
				2017	\$4.86
				2016	\$1.94
				2015	\$0.25
				2014	\$0.25
				2013	\$0.61
				2012	\$0.43
				2011	\$0.33
				2010	\$0.35
				2009	\$0.78
				2008	\$0.94
				2007	\$0.97
				2006	\$0.52
				2005	\$0.43
				2004	\$0.46
				2002	\$0.01
				2000	\$0.44
		50 5050 07400	B ( 11 ) 15	1999	\$0.35
		50-5050-27103	Refund Interest Revenue	2022	(\$9.40)
				Fund Total:	\$157,215.75



Distric	t Total:	\$157,215.75
Totals by Year:	2022	\$156,036.15
	2021	\$777.87
	2020	\$204.70
	2019	\$127.39
	2018	\$32.51
	2017	\$15.58
	2016	\$6.69
	2015	\$0.75
	2014	\$0.72
	2013	\$1.59
	2012	\$1.05
	2011	\$0.75
	2010	\$0.76
	2009	\$1.63
	2008	\$1.87
	2007	\$1.88
	2006	\$0.97
	2005	\$0.78
	2004	\$0.82
	2002	\$0.01
	2000	\$0.72
	1999	\$0.56



District	Fund	Account	Description	Year	Period Revenue
CITY OF	SPRING				
	50-5055				
		50-5055-27101	Revenue	2022	\$4,805,656.01
				2021	\$22,864.69
				2020	\$5,628.12
				2019	\$3,317.61
				2018	\$738.34
				2017	\$314.05
				2016	\$142.11
				2015	\$15.23
				2014	\$13.96
				2013	\$28.29
				2012	\$18.21
				2011	\$12.05
				2010	\$11.50
				2009	\$24.17
				2008	\$26.79
				2007	\$23.25
				2006	\$10.95
				2005	\$8.39
				2004	\$8.32
				2002	\$0.07
				2000	\$4.88
				1999	\$3.92
		50-5055-27102	Interest Revenue	2021	\$1,078.23
				2020	\$724.84
				2019	\$692.66
				2018	\$233.28
				2017	\$142.55
				2016	\$57.91
				2015	\$7.33
				2014	\$7.70
				2013	\$17.62
				2012	\$12.67
				2011	\$9.23
				2010	\$9.64
				2009	\$22.12
				2008	\$25.07
				2007	\$24.57
				2006	\$12.41
				2005	\$10.10
				2004	\$10.61
				2002	\$0.10
				2000	\$7.71
				1999	\$6.33
		50-5055-27103	Refund Interest Revenue	2022	(\$290.00)
		50-5055-27203	In Lieu Of	2022	\$19,864.23
				Fund Total:	\$4,861,557.82



District Fund Account Description Year Period Revenue

District Total: \$4,861,557.82

Distric	t Total:	\$4,861,557.82
Totals by Year:	2022	\$4,825,230.24
	2021	\$23,942.92
	2020	\$6,352.96
	2019	\$4,010.27
	2018	\$971.62
	2017	\$456.60
	2016	\$200.02
	2015	\$22.56
	2014	\$21.66
	2013	\$45.91
	2012	\$30.88
	2011	\$21.28
	2010	\$21.14
	2009	\$46.29
	2008	\$51.86
	2007	\$47.82
	2006	\$23.36
	2005	\$18.49
	2004	\$18.93
	2002	\$0.17
	2000	\$12.59
	1999	\$10.25



District	Fund	Account	Description	Year	Period Revenue
CITY OF	VENETA	1			
	50-5060	CITY OF VENETA			
		50-5060-27101	Revenue	2022	\$235,902.51
				2021	\$1,153.51
				2020	\$276.51
				2019	\$158.76
				2018	\$37.64
				2017	\$16.51
				2016	\$7.15
				2015	\$0.78
				2014	\$0.67
				2013	\$1.32
				2012	\$0.90
				2011	\$0.61
				2010	\$0.57
				2009	\$1.10
				2008	\$1.22
				2007	\$1.17
				2006	\$0.53
				2005	\$0.37
				2004	\$0.35
				2000	\$0.22
				1999	\$0.17
		50-5060-27102	Interest Revenue	2021	\$54.39
				2020	\$35.61
				2019	\$33.18
				2018	\$11.91
				2017	\$7.48
				2016	\$2.92
				2015	\$0.38
				2014	\$0.36
				2013	\$0.82
				2012	\$0.62
				2011	\$0.47
				2010	\$0.48
				2009	\$1.02
				2008	\$1.18
				2007	\$1.23
				2006	\$0.60
				2005	\$0.46
				2004	\$0.45
				2000	\$0.36
				1999	\$0.28
		50-5060-27103	Refund Interest Revenue	2022	(\$14.37)
		50-5060-27203	In Lieu Of	2022	\$2,317.39
				Fund Total:	\$240,019.79



Distric	t Total:	\$240,019.79
Totals by Year:	2022	\$238,205.53
	2021	\$1,207.90
	2020	\$312.12
	2019	\$191.94
	2018	\$49.55
	2017	\$23.99
	2016	\$10.07
	2015	\$1.16
	2014	\$1.03
	2013	\$2.14
	2012	\$1.52
	2011	\$1.08
	2010	\$1.05
	2009	\$2.12
	2008	\$2.40
	2007	\$2.40
	2006	\$1.13
	2005	\$0.83
	2004	\$0.80
	2000	\$0.58
	1999	\$0.45



District	Fund	Account	Description	Year	Period Revenue
CITY OF	WESTF				
	50-506				
		50-5065-27101	Revenue	2022	\$18,460.33
				2021	\$88.43
				2020	\$21.76
				2019	\$12.64
				2018	\$2.98
				2017	\$1.29
				2016	\$0.61
				2015	\$0.06
				2014	\$0.05
				2013	\$0.10
				2012	\$0.07
				2011	\$0.04
				2010	\$0.04
				2009	\$0.09
				2008	\$0.10
				2007	\$0.10
				2006	\$0.05
				2005	\$0.04
				2004	\$0.04
				2000	\$0.03
				1999	\$0.02
		50-5065-27102	Interest Revenue	2021	\$4.18
				2020	\$2.82
				2019	\$2.63
				2018	\$0.91
				2017	\$0.60
				2016	\$0.25
				2015	\$0.03
				2014	\$0.03
				2013	\$0.07
				2012	\$0.04
				2011	\$0.03
				2010	\$0.04
				2009	\$0.09
				2008	\$0.10
				2007	\$0.11
				2006	\$0.05
				2005	\$0.05
				2004	\$0.05
				2000	\$0.05
				1999	\$0.03
		50-5065-27103	Refund Interest Revenue	2022	(\$1.14)
				Fund Total:	\$18,599.89



Distric	t Total:	\$18,599.89
Totals by Year:	2022	\$18,459.19
	2021	\$92.61
	2020	\$24.58
	2019	\$15.27
	2018	\$3.89
	2017	\$1.89
	2016	\$0.86
	2015	\$0.09
	2014	\$0.08
	2013	\$0.17
	2012	\$0.11
	2011	\$0.07
	2010	\$0.08
	2009	\$0.18
	2008	\$0.20
	2007	\$0.21
	2006	\$0.10
	2005	\$0.09
	2004	\$0.09
	2000	\$0.08
	1999	\$0.05



District	Fund	Account	Description	Year	Period Revenue
BAILEY	SPENCE	R RURAL FIRE PROTECTION DIS			
	60-6004	BAILEY SPENCER RFPD			
		60-6004-27101	Revenue	2022	\$19,970.66
				2021	\$96.34
				2020	\$23.63
				2019	\$13.72
				2018	\$3.26
				2017	\$1.40
				2016	\$0.61
				2015	\$0.06
				2014	\$0.05
				2013	\$0.11
				2012	\$0.07
				2011	\$0.04
				2010	\$0.04
				2009	\$0.09
				2008	\$0.10
				2007	\$0.11
				2006	\$0.05
				2005	\$0.04
				2004	\$0.04
				2000	\$0.03
				1999	\$0.02
		60-6004-27102	Interest Revenue	2021	\$4.51
				2020	\$3.05
				2019	\$2.88
				2018	\$1.03
				2017	\$0.64
				2016	\$0.25
				2015	\$0.03
				2014	\$0.03
				2013	\$0.07
				2012	\$0.04
				2011	\$0.03
				2010	\$0.04
				2009	\$0.09
				2008	\$0.10
				2007	\$0.11
				2006	\$0.05
				2005	\$0.05
				2004	\$0.05
				2000	\$0.05
				1999	\$0.04
		60-6004-27103	Refund Interest Revenue	2022	(\$1.24)
				Fund Total:	\$20,122.37



Distric	t Total:	\$20,122.37
Totals by Year:	2022	\$19,969.42
	2021	\$100.85
	2020	\$26.68
	2019	\$16.60
	2018	\$4.29
	2017	\$2.04
	2016	\$0.86
	2015	\$0.09
	2014	\$0.08
	2013	\$0.18
	2012	\$0.11
	2011	\$0.07
	2010	\$0.08
	2009	\$0.18
	2008	\$0.20
	2007	\$0.22
	2006	\$0.10
	2005	\$0.09
	2004	\$0.09
	2000	\$0.08
	1999	\$0.06



60-6008	RE PROTECTION DISTRICT COBURG RFPD -6008-27101	Revenue	2022 2021 2020 2019 2018 2017 2016 2015 2014 2013 2012 2011 2010 2009 2008 2007	\$96,881.62 \$469.34 \$114.75 \$65.06 \$14.83 \$5.31 \$2.35 \$0.25 \$0.21 \$0.41 \$0.29 \$0.20 \$0.19 \$0.38
		Revenue	2021 2020 2019 2018 2017 2016 2015 2014 2013 2012 2011 2010 2009 2008	\$469.34 \$114.75 \$65.06 \$14.83 \$5.31 \$2.35 \$0.25 \$0.21 \$0.41 \$0.29 \$0.20 \$0.19
60	l-6008-27101	Revenue	2021 2020 2019 2018 2017 2016 2015 2014 2013 2012 2011 2010 2009 2008	\$469.34 \$114.75 \$65.06 \$14.83 \$5.31 \$2.35 \$0.25 \$0.21 \$0.41 \$0.29 \$0.20 \$0.19
			2020 2019 2018 2017 2016 2015 2014 2013 2012 2011 2010 2009 2008	\$114.75 \$65.06 \$14.83 \$5.31 \$2.35 \$0.25 \$0.21 \$0.41 \$0.29 \$0.20 \$0.19
			2019 2018 2017 2016 2015 2014 2013 2012 2011 2010 2009 2008	\$65.06 \$14.83 \$5.31 \$2.35 \$0.25 \$0.21 \$0.41 \$0.29 \$0.20 \$0.19 \$0.38
			2018 2017 2016 2015 2014 2013 2012 2011 2010 2009 2008	\$14.83 \$5.31 \$2.35 \$0.25 \$0.21 \$0.41 \$0.29 \$0.20 \$0.19
			2017 2016 2015 2014 2013 2012 2011 2010 2009 2008	\$5.31 \$2.35 \$0.25 \$0.21 \$0.41 \$0.29 \$0.20 \$0.19
			2016 2015 2014 2013 2012 2011 2010 2009 2008	\$2.35 \$0.25 \$0.21 \$0.41 \$0.29 \$0.20 \$0.19 \$0.38
			2015 2014 2013 2012 2011 2010 2009 2008	\$0.25 \$0.21 \$0.41 \$0.29 \$0.20 \$0.19 \$0.38
			2014 2013 2012 2011 2010 2009 2008	\$0.21 \$0.41 \$0.29 \$0.20 \$0.19 \$0.38
			2013 2012 2011 2010 2009 2008	\$0.41 \$0.29 \$0.20 \$0.19 \$0.38
			2012 2011 2010 2009 2008	\$0.29 \$0.20 \$0.19 \$0.38
			2011 2010 2009 2008	\$0.20 \$0.19 \$0.38
			2010 2009 2008	\$0.19 \$0.38
			2009 2008	\$0.38
			2008	
				\$() 44
			2007	
				\$0.44
			2006	\$0.21
			2005	\$0.17
			2004	\$0.16
			2000	\$0.11
00	0000 07400	Interest Davenus	1999	\$0.09
60	-6008-27102	Interest Revenue	2021	\$22.14
			2020	\$14.78
			2019	\$13.59
			2018	\$4.70 \$2.41
			2017 2016	\$2.41 \$0.95
			2015	\$0.95
			2014	\$0.13 \$0.12
			2013	\$0.12 \$0.25
			2013	\$0.23 \$0.18
			2012	\$0.14
			2010	\$0.14
			2009	\$0.33
			2008	\$0.42
			2007	\$0.45
			2006	\$0.23
			2005	\$0.20
			2004	\$0.20
			2000	\$0.18
			1999	\$0.14
60	-6008-27103	Refund Interest Revenue	2022	(\$5.79)
	0000 21 100	refund interest revenue		
62-6008	COBURG RFPD - BOND		Fund Total:	\$97,612.72
	-6008-27101	Revenue	2017	\$0.68
02	. 5555 21 101		2016	\$0.25
			2015	\$0.03
			2014	\$0.03
			2013	\$0.07
			2012	\$0.04
			2011	\$0.03



District Fund	Account	Description	Year	Period Revenue
	62-6008-27101	Revenue	2010	\$0.03
			2009	\$0.09
			2008	\$0.09
			2007	\$0.09
			2006	\$0.05
			2005	\$0.05
			2004	\$0.05
			2000	\$0.01
			1999	\$0.01
	62-6008-27102	Interest Revenue	2017	\$0.31
			2016	\$0.11
			2015	\$0.01
			2014	\$0.01
			2013	\$0.04
			2012	\$0.02
			2011	\$0.02
			2010	\$0.03
			2009	\$0.06
			2008	\$0.09
			2007	\$0.11
			2006	\$0.05
			2005	\$0.06
			2004	\$0.07
			2000	\$0.01
	62-6008-27103	Refund Interest Revenue	1999	\$0.01
	62-6008-27103	Refund Interest Revenue	2022	(\$0.04)
			Fund Total:	\$2.57
			District Total:	\$97,615.29
			Totals by Year: 2022	\$96,875.79
			2021	\$491.48
			2020	\$129.53
			2019	\$78.65
			2018	\$19.53
			2017	\$8.71
			2016	\$3.66
			2015	\$0.42
			2014	\$0.37
			2013	\$0.77
			2012	\$0.53
			2011	\$0.39
			2010	\$0.41
			2010	\$0.86
			2008	\$1.04
			2007	\$1.09
			2006	\$0.54
			2005	\$0.48
			2004	\$0.48
			2000	\$0.31
			1999	\$0.25



Run: 11/4/2022 12:55:20 PM

District Fund	Account	Description	Year	Period Revenue
CRESWELL RURA	AL FIRE PROTECTION DISTRICT			
60-6012	CRESWELL RFPD			
	60-6012-27101	Revenue	2000	\$0.12
			1999	\$0.09
	60-6012-27102	Interest Revenue	2000	\$0.19
			1999	\$0.15
			Fund Total:	\$0.55
			District Total:	\$0.55
			Totals by Year: 2000	\$0.31
			1999	\$0.24



District	Fund	Account	Description	Year	Period Revenue
DEXTER	R RURAL	FIRE PROTECTION DISTRICT			
	60-6020				
		60-6020-27101	Revenue	2022	\$65,163.83
				2021	\$248.13
				2020	\$60.74
				2019	\$34.70
				2018	\$8.21
				2017	\$3.60
				2016	\$1.59
				2015	\$0.17
				2014	\$0.14
				2013	\$0.28
				2012	\$0.18
				2011	\$0.18
				2010	\$0.16
				2009	\$0.33
				2008	\$0.37
				2007	\$0.36
				2006	\$0.12
				2005	\$0.09
				2004	\$0.09
				2000	\$0.06
				1999	\$0.05
		60-6020-27102	Interest Revenue	2021	\$11.71
				2020	\$7.80
				2019	\$7.26
				2018	\$2.61
				2017	\$1.64
				2016	\$0.64
				2015	\$0.07
				2014	\$0.07
				2013	\$0.18
				2012	\$0.14
				2011	\$0.12
				2010	\$0.12
				2009	\$0.29
				2008	\$0.35
				2007	\$0.38
				2006	\$0.14
				2005	\$0.11
				2004	\$0.12
				2000	\$0.09
				1999	\$0.07
		60-6020-27103	Refund Interest Revenue	2022	(\$3.15)
				Fund Total:	\$65,554.14



Distric	t Total:	\$65,554.14
Totals by Year:	2022	\$65,160.68
	2021	\$259.84
	2020	\$68.54
	2019	\$41.96
	2018	\$10.82
	2017	\$5.24
	2016	\$2.23
	2015	\$0.24
	2014	\$0.21
	2013	\$0.46
	2012	\$0.32
	2011	\$0.30
	2010	\$0.28
	2009	\$0.62
	2008	\$0.72
	2007	\$0.74
	2006	\$0.26
	2005	\$0.20
	2004	\$0.21
	2000	\$0.15
	1999	\$0.12



District	Fund	Account	Description	Year	Period Revenue
EUGENE	E RURAL	FIRE PROTECTION DISTRICT 1			
	60-6028	B EUGENE RFPD 1			
		60-6028-27101	Revenue	2022	\$54,755.31
				2021	\$263.23
				2020	\$65.79
				2019	\$37.72
				2018	\$8.97
				2017	\$3.83
				2016	\$1.71
				2015	\$0.18
				2014	\$0.15
				2013	\$0.27
				2012	\$0.14
				2011	\$0.08
				2010	\$0.09
				2009	\$0.20
				2008	\$0.24
				2007	\$0.28
				2006	\$0.14
				2005	\$0.11
				2004	\$0.07
				2000	\$0.08
				1999	\$0.06
		60-6028-27102	Interest Revenue	2021	\$12.38
		00 0020 27 102	morestrevende	2020	\$8.49
				2019	\$7.89
				2018	\$2.85
				2017	\$1.75
				2016	\$0.70
				2015	\$0.08
				2013	\$0.07
				2013	\$0.07
				2013	\$0.13
				2012	\$0.11 \$0.07
				2010	\$0.07
				2010	\$0.07 \$0.18
				2009	
					\$0.26
				2007	\$0.31
				2006	\$0.16 \$0.13
				2005	\$0.13
				2004	\$0.10
				2000	\$0.13
		00 0000 07400	Defend by toward De	1999	\$0.10
		60-6028-27103	Refund Interest Revenue	2022	(\$3.37)
				Fund Total:	\$55,171.29



Distric	t Total:	\$55,171.29
Totals by Year:	2022	\$54,751.94
	2021	\$275.61
	2020	\$74.28
	2019	\$45.61
	2018	\$11.82
	2017	\$5.58
	2016	\$2.41
	2015	\$0.26
	2014	\$0.22
	2013	\$0.45
	2012	\$0.25
	2011	\$0.15
	2010	\$0.16
	2009	\$0.38
	2008	\$0.50
	2007	\$0.59
	2006	\$0.30
	2005	\$0.24
	2004	\$0.17
	2000	\$0.21
	1999	\$0.16



District	Fund	Account	Description	Year	Period Revenue
GOSHE	N RURAL	FIRE PROTECTION DISTRICT			
	60-6032	2 GOSHEN RFPD			
		60-6032-27101	Revenue	2022	\$78,003.20
				2021	\$370.38
				2020	\$90.88
				2019	\$65.89
				2018	\$15.64
				2017	\$6.80
				2016	\$3.06
				2015	\$0.34
				2014	\$0.29
				2013	\$0.59
				2012	\$0.37
				2011	\$0.20
				2010	\$0.19
				2009	\$0.37
				2008	\$0.43
				2007	\$0.44
				2006	\$0.20
				2005	\$0.15
				2004	\$0.15
				2000	\$0.11
				1999	\$0.08
		60-6032-27102	Interest Revenue	2021	\$17.45
				2020	\$11.67
				2019	\$13.78
				2018	\$4.95
				2017	\$3.08
				2016	\$1.24
				2015	\$0.16
				2014	\$0.15
				2013	\$0.35
				2012	\$0.26
				2011	\$0.14
				2010	\$0.15
				2009	\$0.33
				2008	\$0.42
				2007	\$0.44
				2006	\$0.22
				2005	\$0.18
				2004	\$0.19
				2000	\$0.18
				1999	\$0.13
		60-6032-27103	Refund Interest Revenue	2022	(\$5.10)
				Fund Total:	\$78,610.13



Distric	t Total:	\$78,610.13
Totals by Year:	2022	\$77,998.10
	2021	\$387.83
	2020	\$102.55
	2019	\$79.67
	2018	\$20.59
	2017	\$9.88
	2016	\$4.30
	2015	\$0.50
	2014	\$0.44
	2013	\$0.94
	2012	\$0.63
	2011	\$0.34
	2010	\$0.34
	2009	\$0.70
	2008	\$0.85
	2007	\$0.88
	2006	\$0.42
	2005	\$0.33
	2004	\$0.34
	2000	\$0.29
	1999	\$0.21



District	Fund	Account	Description	Year	Period Revenue
HAZELD	ELL RUF	RAL FIRE PROTECTION DISTRICT			
	60-6034	HAZELDELL RFPD			
		60-6034-27101	Revenue	2022	\$22,503.72
				2021	\$110.61
				2020	\$27.00
				2019	\$15.42
				2018	\$3.67
				2017	\$1.61
				2016	\$0.71
				2015	\$0.06
				2014	\$0.04
				2013	\$0.12
				2012	\$0.08
				2011	\$0.05
				2010	\$0.05
				2009	\$0.11
				2008	\$0.12
				2007	\$0.11
				2006	\$0.06
				2005	\$0.05
				2004	\$0.05
		60-6034-27102	Interest Revenue	2021	\$5.21
				2020	\$3.48
				2019	\$3.22
				2018	\$1.14
				2017	\$0.72
				2016	\$0.29
				2015	\$0.03
				2014	\$0.02
				2013	\$0.07
				2012	\$0.05
			2011	\$0.04	
			2010	\$0.04	
			2009	\$0.11	
			2008	\$0.13	
				2007	\$0.13
				2006	\$0.07
				2005	\$0.06
				2004	\$0.06
		60-6034-27103	Refund Interest Revenue	2022	(\$1.40)
				Fund Total:	\$22,677.11



 District
 Fund
 Account
 Description
 Year
 Period Revenue

 Totals by Year:
 2022
 \$22,677.11

 Totals by Year:
 2022
 \$22,502.32

 2021
 \$115.82

 2020
 \$30.48

2019

2018

2017

2016

2015

2014

2013

2012

2011

2010

2009

2008

2007

2006

2005

2004

\$18.64

\$4.81

\$2.33

\$1.00

\$0.09

\$0.06

\$0.19

\$0.13

\$0.09

\$0.09

\$0.22

\$0.25

\$0.24

\$0.13

\$0.11

\$0.11



# LACUE Y

District	Fund	Account	Description	Year	Period Revenue
JUNCTI		RURAL FIRE PROTECTION DIST			
	60-6036				
		60-6036-27101	Revenue	2022	\$195,767.66
				2021	\$949.47
				2020	\$228.57
				2019	\$132.45
				2018	\$30.76
				2017	\$13.13
				2016	\$5.77
				2015	\$0.64
				2014	\$0.67
				2013	\$1.35
				2012	\$0.90
				2011	\$0.40
				2010	\$0.38
				2009	\$0.81
				2008	\$0.91
				2007	\$1.01
				2006	\$0.47
				2005	\$0.39
				2004	\$0.23
				2000	\$0.09
				1999	\$0.07
		60-6036-27102	Interest Revenue	2021	\$44.77
				2020	\$29.42
				2019	\$27.66
				2018	\$9.70
				2017	\$5.96
				2016	\$2.36
				2015	\$0.30
				2014	\$0.36
				2013	\$0.84
				2012	\$0.61
				2011	\$0.32
				2010	\$0.32
				2009	\$0.75
				2008	\$0.95
			2007	\$1.08	
			2006	\$0.54	
				2005	\$0.47
				2004	\$0.29
				2000	\$0.15
		00 0000 07400	Defend Internet D	1999	\$0.12
		60-6036-27103 60-6036-27203	Refund Interest Revenue	2022 2022	(\$11.84) \$617.94
		00-0030-21203	In Lieu Of		
				Fund Total:	\$197,869.20



Distric	t Total:	\$197,869.20
Totals by Year:	2022	\$196,373.76
	2021	\$994.24
	2020	\$257.99
	2019	\$160.11
	2018	\$40.46
	2017	\$19.09
	2016	\$8.13
	2015	\$0.94
	2014	\$1.03
	2013	\$2.19
	2012	\$1.51
	2011	\$0.72
	2010	\$0.70
	2009	\$1.56
	2008	\$1.86
	2007	\$2.09
	2006	\$1.01
	2005	\$0.86
	2004	\$0.52
	2000	\$0.24
	1999	\$0.19



District	Fund	Account	Description	Year	Period Revenue
LAKE C	REEK RU	JRAL FIRE PROTECTION DIST			
	60-6039	LAKE CREEK RFPD			
		60-6039-27101	Revenue	2022	\$17,150.88
				2021	\$82.52
				2020	\$19.99
				2019	\$11.57
				2018	\$2.72
				2017	\$1.20
				2016	\$0.55
				2015	\$0.05
				2014	\$0.04
				2013	\$0.09
				2012	\$0.06
				2011	\$0.04
				2010	\$0.04
				2009	\$0.09
				2008	\$0.09
				2007	\$0.09
				2006	\$0.04
				2005	\$0.04
				2004	\$0.04
				2000	\$0.03
				1999	\$0.02
		60-6039-27102	Interest Revenue	2021	\$3.87
				2020	\$2.58
				2019	\$2.42
				2018	\$0.85
			2017	\$0.54	
				2016	\$0.22
				2015	\$0.03
				2014	\$0.02
				2013	\$0.05
				2012	\$0.04
				2011	\$0.03
				2010	\$0.03
				2009	\$0.09
				2008	\$0.09
				2007	\$0.11
				2006	\$0.05
				2005	\$0.04
				2004	\$0.05
				2000	\$0.04
				1999	\$0.03
		60-6039-27103	Refund Interest Revenue	2022	(\$1.05)
				Fund Total:	\$17,280.32



District Fund Account Description Year Period Revenue

District Total: \$17,280.32

District Total:		\$17,280.32
Totals by Year:	2022	\$17,149.83
	2021	\$86.39
	2020	\$22.57
	2019	\$13.99
	2018	\$3.57
	2017	\$1.74
	2016	\$0.77
	2015	\$0.08
	2014	\$0.06
	2013	\$0.14
	2012	\$0.10
	2011	\$0.07
	2010	\$0.07
	2009	\$0.18
	2008	\$0.18
	2007	\$0.20
	2006	\$0.09
	2005	\$0.08
	2004	\$0.09
	2000	\$0.07
	1999	\$0.05



District	Fund	Account	Description	Year	Period Revenue
LANE F	IRE AUTH				
	60-6030				
		60-6030-27101	Revenue	2016	\$11.86
				2015	\$1.27
				2014	\$1.09
				2013	\$2.21
				2012	\$1.40
				2011	\$0.95
				2010	\$0.90
				2009	\$1.86
				2008	\$2.09
				2007	\$2.05
				2006	\$0.99
				2005	\$0.75
				2004	\$0.74
				2000	\$0.53
				1999	\$0.39
		60-6030-27102	Interest Revenue	2016	\$4.83
				2015	\$0.61
				2014	\$0.60
				2013	\$1.38
				2012	\$0.97
				2011	\$0.72
				2010	\$0.76
				2009	\$1.71
				2008	\$2.05
				2007	\$2.17
				2006 2005	\$1.12 \$0.91
				2005	\$0.91 \$0.95
				2004	\$0.95 \$0.01
				2002	\$0.84
				1999	\$0.64 \$0.64
		60-6030-27103	Refund Interest Revenue	2022	(\$0.94)
		00-0030-27 103	Refund interest Revenue		
	60-6040	LANE FIRE AUTHORITY		Fund Total:	\$48.41
	00 00-0	60-6040-27101	Revenue	2022	\$790,774.08
				2021	\$7,421.56
				2020	\$788.01
				2019	\$455.69
				2018	\$108.49
				2017	\$47.15
				2016	\$8.79
				2015	\$0.92
				2014	\$0.74
				2013	\$1.54
				2012	\$0.95
				2011	\$0.64
				2010	\$0.62
				2009	\$1.31
				2008	\$1.44
				2007	\$1.45



District Fund	Account	Description	Year	Period Revenue
	60-6040-27101	Revenue	2005	\$0.55
			2004	\$0.54
			2000	\$0.40
			1999	\$0.30
	60-6040-27102	Interest Revenue	2021	\$154.94
			2020	\$101.50
			2019	\$95.16
			2018	\$34.27
			2017	\$21.42
			2016	\$3.58
			2015	\$0.44
			2014	\$0.40
			2013	\$0.95
			2012	\$0.69
			2011	\$0.49
			2010	\$0.53
			2009	\$1.20
			2008	\$1.42
			2007	\$1.52
			2006	\$0.79
			2005	\$0.66
			2004	\$0.69
			2002	\$0.01
			2000	\$0.63
			1999	\$0.49
	60-6040-27103	Refund Interest Revenue	2022	(\$40.11)
	60-6040-27203	In Lieu Of	2022	\$816.80
			Fund Total:	\$800,814.33



Distric	t Total:	\$800,862.74
Totals by Year:	2022	\$791,549.83
	2021	\$7,576.50
	2020	\$889.51
	2019	\$550.85
	2018	\$142.76
	2017	\$68.57
	2016	\$29.06
	2015	\$3.24
	2014	\$2.83
	2013	\$6.08
	2012	\$4.01
	2011	\$2.80
	2010	\$2.81
	2009	\$6.08
	2008	\$7.00
	2007	\$7.19
	2006	\$3.59
	2005	\$2.87
	2004	\$2.92
	2002	\$0.02
	2000	\$2.40
	1999	\$1.82



District	Fund	Account	Description	Year	Period Revenue
LORANI	E RURAL	FIRE PROTECTION DISTRICT			
	60-6042	2 LORANE RFPD			
		60-6042-27101	Revenue	2022	\$15,155.01
				2021	\$73.03
				2020	\$17.90
				2019	\$10.34
				2018	\$2.50
				2017	\$1.08
				2016	\$0.55
				2015	\$0.05
				2014	\$0.04
				2013	\$0.10
				2012	\$0.07
				2011	\$0.04
				2010	\$0.04
				2009	\$0.11
				2008	\$0.15
				2007	\$0.15
				2006	\$0.07
				2005	\$0.06
				2004	\$0.06
				2000	\$0.04
				1999	\$0.03
		60-6042-27102	Interest Revenue	2021	\$3.46
				2020	\$2.29
				2019	\$2.16
				2018	\$0.79
				2017	\$0.49
				2016	\$0.22
				2015	\$0.03
				2014	\$0.03
				2013	\$0.07
				2012	\$0.04
				2011	\$0.03
				2010	\$0.04
				2009	\$0.09
				2008	\$0.15
				2007	\$0.16
				2006	\$0.08
				2005	\$0.07
				2004	\$0.08
				2000	\$0.06
				1999	\$0.05
		60-6042-27103	Refund Interest Revenue	2022	(\$0.94)
				Fund Total:	\$15,270.87



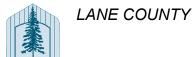
Distric	t Total:	\$15,270.87
Totals by Year:	2022	\$15,154.07
	2021	\$76.49
	2020	\$20.19
	2019	\$12.50
	2018	\$3.29
	2017	\$1.57
	2016	\$0.77
	2015	\$0.08
	2014	\$0.07
	2013	\$0.17
	2012	\$0.11
	2011	\$0.07
	2010	\$0.08
	2009	\$0.20
	2008	\$0.30
	2007	\$0.31
	2006	\$0.15
	2005	\$0.13
	2004	\$0.14
	2000	\$0.10
	1999	\$0.08



District	Fund	Account	Description	Year	Period Revenue
LOWELL	L RURAL	FIRE PROTECTION DISTRICT			
	60-604	4 LOWELL RFPD			
		60-6044-27101	Revenue	2022	\$73,182.53
				2021	\$354.33
				2020	\$82.79
				2019	\$47.66
				2018	\$11.22
				2017	\$4.86
				2016	\$2.14
				2015	\$0.23
				2014	\$0.20
				2013	\$0.40
				2012	\$0.27
				2011	\$0.19
				2010	\$0.19
				2009	\$0.39
				2008	\$0.44
				2007	\$0.45
				2006	\$0.22
				2005	\$0.17
				2004	\$0.17
				2000	\$0.09
				1999	\$0.07
		60-6044-27102	Interest Revenue	2021	\$16.71
				2020	\$10.65
				2019	\$9.96
				2018	\$3.57
				2017	\$2.21
				2016	\$0.86
				2015	\$0.12
				2014	\$0.11
				2013	\$0.24
				2012	\$0.17
				2011	\$0.13
				2010	\$0.16
				2009	\$0.34
				2008	\$0.43
				2007	\$0.47
				2006	\$0.24
				2005	\$0.20
				2004	\$0.21
				2000	\$0.14
		60-6044-27103	Refund Interest Revenue	1999 2022	\$0.11 (\$4.35)
		35 33 200	. Island morest revenue		
				Fund Total:	\$73,731.69



Distric	t Total:	\$73,731.69
Totals by Year:	2022	\$73,178.18
	2021	\$371.04
	2020	\$93.44
	2019	\$57.62
	2018	\$14.79
	2017	\$7.07
	2016	\$3.00
	2015	\$0.35
	2014	\$0.31
	2013	\$0.64
	2012	\$0.44
	2011	\$0.32
	2010	\$0.35
	2009	\$0.73
	2008	\$0.87
	2007	\$0.92
	2006	\$0.46
	2005	\$0.37
	2004	\$0.38
	2000	\$0.23
	1999	\$0.18



District	Fund	Account	Description	Year	Period Revenue
MAPLE	TON FIRE	DEPARTMENT			
	60-6060	MAPLETON FIRE DISTRICT			
		60-6060-27101	Revenue	2022	\$12,621.77
				2021	\$60.60
				2020	\$15.02
				2019	\$8.73
				2018	\$2.12
				2017	\$1.34
				2016	\$0.61
				2015	\$0.06
				2014	\$0.05
				2013	\$0.10
				2012	\$0.07
				2011	\$0.04
				2010	\$0.05
				2009	\$0.11
				2008	\$0.11
				2007	\$0.11
				2006	\$0.03
				2005	\$0.03
				2004	\$0.03
				2000	\$0.02
				1999	\$0.02
		60-6060-27102	Interest Revenue	2021	\$2.84
				2020	\$1.92
				2019	\$1.83
				2018	\$0.67
				2017	\$0.63
				2016	\$0.25
				2015	\$0.03
				2014	\$0.03
				2013	\$0.07
				2012	\$0.04
				2011	\$0.03
				2010	\$0.04
				2009	\$0.10
				2008	\$0.11
				2007	\$0.12
				2006	\$0.04
				2005	\$0.04
				2004	\$0.04
				2000	\$0.04
				1999	\$0.03
		60-6060-27103	Refund Interest Revenue	2022	(\$0.80)
				Fund Total:	\$12,719.12



Distric	t Total:	\$12,719.12
Totals by Year:	2022	\$12,620.97
	2021	\$63.44
	2020	\$16.94
	2019	\$10.56
	2018	\$2.79
	2017	\$1.97
	2016	\$0.86
	2015	\$0.09
	2014	\$0.08
	2013	\$0.17
	2012	\$0.11
	2011	\$0.07
	2010	\$0.09
	2009	\$0.21
	2008	\$0.22
	2007	\$0.23
	2006	\$0.07
	2005	\$0.07
	2004	\$0.07
	2000	\$0.06
	1999	\$0.05



District	Fund	Account	Description	Year	Period Revenue
MCKEN	ZIE RUR	AL FIRE PROTECTION DISTRICT			
	60-6072				
		60-6072-27101	Revenue	2022	\$204,283.71
				2021	\$992.26
				2020	\$267.41
				2019	\$143.34
				2018	\$34.18
				2017	\$14.81
				2016	\$6.60
				2015	\$0.71
				2014	\$0.60
				2013	\$1.24
				2012	\$0.80
				2011	\$0.55
				2010	\$0.51
				2009	\$1.15
				2008	\$1.32
				2007	\$1.31
				2006	\$0.63
				2005	\$0.49
				2004	\$0.49
				2000	\$0.34
				1999	\$0.18
		60-6072-27102	Interest Revenue	2021	\$46.80
				2020	\$34.39
				2019	\$29.91
				2018	\$10.80
				2017	\$6.72
				2016	\$2.68
				2015	\$0.35
				2014	\$0.34
				2013	\$0.77
				2012	\$0.56
				2011	\$0.40
				2010	\$0.42
				2009	\$1.05
				2008	\$1.29
				2007	\$1.38
				2006	\$0.72
				2005	\$0.59
				2004	\$0.62
				2002	\$0.01
				2000	\$0.55
				1999	\$0.30
		60-6072-27103	Refund Interest Revenue	2022	(\$13.00)
	60 60 <del>-</del>	MOKENZIE DEDD. DONO		Fund Total:	\$205,880.28
	62-6072	2 MCKENZIE RFPD - BOND 62-6072-27102	Interest Revenue	1999	\$0.01
				Fund Total:	\$0.01



Distric	t Total:	\$205,880.29
Totals by Year:	2022	\$204,270.71
	2021	\$1,039.06
	2020	\$301.80
	2019	\$173.25
	2018	\$44.98
	2017	\$21.53
	2016	\$9.28
	2015	\$1.06
	2014	\$0.94
	2013	\$2.01
	2012	\$1.36
	2011	\$0.95
	2010	\$0.93
	2009	\$2.20
	2008	\$2.61
	2007	\$2.69
	2006	\$1.35
	2005	\$1.08
	2004	\$1.11
	2002	\$0.01
	2000	\$0.89
	1999	\$0.49



District	Fund	Account	Description	Year	Period Revenue
MOHAW	/K VALLI	EY RURAL FIRE PROTECTION DIST			
	60-604				
		60-6045-27101	Revenue	2022	\$113,798.06
				2021	\$548.68
				2020	\$134.32
				2019	\$77.66
				2018	\$18.31
				2017	\$6.50
				2016	\$2.88
				2015	\$0.30
				2014	\$0.26
				2013	\$0.53
				2012	\$0.35
				2011	\$0.23
				2010	\$0.22
				2009	\$0.44
				2008	\$0.61
				2007	\$0.62
				2006	\$0.30
				2005	\$0.25
				2004	\$0.24
				2000	\$0.19
				1999	\$0.15
		60-6045-27102	Interest Revenue	2021	\$25.88
				2020	\$17.32
				2019	\$16.22
				2018	\$5.77
				2017	\$2.96
				2016	\$1.17
				2015	\$0.15
				2014	\$0.14
				2013	\$0.32
				2012	\$0.24
				2011	\$0.18
				2010	\$0.18
				2009	\$0.40
				2008	\$0.60
				2007	\$0.66
				2006	\$0.35
				2005	\$0.30
				2004	\$0.31
				2000	\$0.30
				1999	\$0.24
		60-6045-27103	Refund Interest Revenue	2022	(\$6.86)
				Fund Total:	\$114,657.93



Distric	t Total:	\$114,657.93
Totals by Year:	2022	\$113,791.20
	2021	\$574.56
	2020	\$151.64
	2019	\$93.88
	2018	\$24.08
	2017	\$9.46
	2016	\$4.05
	2015	\$0.45
	2014	\$0.40
	2013	\$0.85
	2012	\$0.59
	2011	\$0.41
	2010	\$0.40
	2009	\$0.84
	2008	\$1.21
	2007	\$1.28
	2006	\$0.65
	2005	\$0.55
	2004	\$0.55
	2000	\$0.49
	1999	\$0.39



District F	und Account	Description	Year	Period Revenue
MONROE F	RURAL FIRE PROTECTION DIST	RICT 5J		
6	0-6046 MONROE RFPD			
	60-6046-27101	Revenue	2022	\$4,142.60
			2021	\$20.08
			2020	\$4.79
			2019	\$2.90
			2018	\$0.70
			2017	\$0.31
			2016	\$0.14
			2015	\$0.01
			2014	\$0.01
			2013	\$0.02
			2012	\$0.01
			2011	\$0.01
			2010	\$0.01
			2009	\$0.02
			2008	\$0.02
			2007	\$0.02
			2006	\$0.01
			2005	\$0.01
			2004	\$0.01
			2000	\$0.01
			1999	\$0.01
	60-6046-27102	Interest Revenue	2021	\$0.92
	00 0040 27 102	morest revenue	2020	\$0.63
			2019	\$0.59
			2018	\$0.23
			2017	\$0.13
			2016	\$0.05
			2015	\$0.03
			2013	\$0.01
			2013	\$0.01
			2012	\$0.02
			2012	\$0.01
			2010	\$0.01 \$0.01
			2009	\$0.01
			2009	\$0.02
			2007	
			2007	\$0.02 \$0.01
			2005	\$0.01 \$0.01
			2005	\$0.01 \$0.01
			2004	\$0.01 \$0.01
			1999	\$0.01 \$0.01
	60-6046-27103	Refund Interest Revenue	2022	(\$0.27)
			Fund Total:	\$4,174.16
			Fully Total:	φ4,174.10



Distric	t Total:	\$4,174.16
Totals by Year:	2022	\$4,142.33
	2021	\$21.00
	2020	\$5.42
	2019	\$3.49
	2018	\$0.93
	2017	\$0.44
	2016	\$0.19
	2015	\$0.02
	2014	\$0.02
	2013	\$0.04
	2012	\$0.02
	2011	\$0.02
	2010	\$0.02
	2009	\$0.04
	2008	\$0.04
	2007	\$0.04
	2006	\$0.02
	2005	\$0.02
	2004	\$0.02
	2000	\$0.02
	1999	\$0.02



District Fund	Account	Description	Year	Period Revenue
OREGON DEPT. (	OF FORESTRY			
55-0000	OREGON DEPT. OF FORESTRY			
	55-0000-27101	Revenue	2022	\$36,093.71
			2021	\$193.66
			2020	\$47.43
			2019	\$26.76
			2018	\$6.67
			2017	\$2.31
			2016	\$1.02
			2015	\$0.11
			2014	\$0.10
			2013	\$0.22
			2012	\$0.13
			2011	\$0.08
			2010	\$0.08
			2009	\$0.18
			2008	\$0.23
			2007	\$0.20
			2006	\$0.10
			2005	\$0.08
			2004	\$0.07
			2000	\$0.05
			1999	\$0.05
	55-0000-27102	Interest Revenue	2021	\$9.15
	00 0000 27 102	morest nevende	2020	\$6.10
			2019	\$5.60
			2018	\$2.08
			2017	\$1.04
			2016	\$0.43
			2015	\$0.05
			2014	\$0.05
			2013	\$0.14
			2012	\$0.14
			2012	\$0.06
			2010	\$0.07
			2009	\$0.17
			2009	\$0.17
			2007	\$0.23 \$0.22
			2007	\$0.22 \$0.12
			2005	\$0.12
			2003	\$0.10
			2004	\$0.08
			1999	\$0.08 \$0.07
	EE 0000 27102	Refund Interest Revenue	2022	
	55-0000-27103	Refund interest Revenue		(\$2.40)
EE 0004	ORECON DEDT OF FORESTRY		Fund Total:	\$36,396.81
55-0001	OREGON DEPT. OF FORESTRY 55-0001-27101	Revenue	2022	\$41,422.52
	JJ-0001-21 101	Nevellue	2022	\$41,422.52 \$208.59
			2020	\$55.18
			2019	\$32.80
			2018	\$8.05
			2017	\$2.38
			2016	\$1.07



District	Fund	Account	Description	Year	Period Revenue
		55-0001-27101	Revenue	2015	\$0.12
				2014	\$0.11
				2013	\$0.22
				2012	\$0.13
				2011	\$0.09
				2010	\$0.09
				2009	\$0.18
				2008	\$0.36
				2007	\$0.19
				2006	\$0.09
				2005	\$0.08
				2004	\$0.08
				1999	\$0.05
		55-0001-27102	Interest Revenue	2021	\$9.83
				2020	\$7.12
				2019	\$6.83
				2018	\$2.55
				2017	\$1.06
				2016	\$0.44
				2015	\$0.05
				2014	\$0.05
				2013	\$0.14
				2012	\$0.11
				2011	\$0.07
				2010	\$0.08
				2009	\$0.18
				2008	\$0.29
				2007	\$0.20
				2006	\$0.12
				2005	\$0.10
				2004	\$0.11
				1999	\$0.08
		55-0001-27103	Refund Interest Revenue	2022	(\$2.74)
				Fund Total:	\$41,759.05
	55-000				
		55-0002-27101	Revenue	2022	\$68,894.50
				2021	\$331.27
				2020	\$77.82
				2019	\$45.59
				2018	\$9.72
				2017	\$4.77
				2016	\$2.09
				2015	\$0.23
				2014	\$0.20
				2013	\$0.42
				2012	\$0.27
				2011	\$0.18
				2010	\$0.17
				2009	\$0.35
				2008	\$0.44
				2007	\$0.39
				2006	\$0.20
				2005	\$0.15
				2004	\$0.16



#### Fund Revenue Distribution For Period

From 10-01-2022 To 10-31-2022

District	Fund	Account	Description	Year	Period Revenue
		55-0002-27101	Revenue	2000	\$0.11
				1999	\$0.10
		55-0002-27102	Interest Revenue	2021	\$15.61
				2020	\$10.04
				2019	\$9.54
				2018	\$3.07
				2017	\$2.15
				2016	\$0.85
				2015	\$0.11
				2014	\$0.11
				2013	\$0.25
				2012	\$0.17
				2011	\$0.12
				2010	\$0.13
				2009	\$0.31
				2008	\$0.41
				2007	\$0.40
				2006	\$0.22
				2005	\$0.18
				2004	\$0.20
				2000	\$0.18
				1999	\$0.16
		55-0002-27103	Refund Interest Revenue	2022	(\$4.10)
				Fund Total:	\$69,409.24
	55-000	3 OREGON DEPT. OF FORE	STRY		, ,
		55-0003-27101	Revenue	2022	\$79,204.83
				2021	\$397.29
				2020	\$100.43
				2019	\$59.34
				2018	\$12.90
				2017	\$5.85
				2016	\$2.68
				2015	\$0.28
				2014	\$0.24
				2013	\$0.52
				2012	\$0.34
				2011	\$0.23
				2010	\$0.22
				2009	\$0.46
				2008	\$0.78
				2007	\$0.44
				2006	\$0.22
				2005	\$0.18
				2004	\$0.18
				1999	\$0.11
		55-0003-27102	Interest Revenue	2021	\$18.74
				2020	\$12.94
				2019	\$12.40
				2018	\$4.08
				2017	\$2.66
				2016	\$1.09
				2015	\$0.14
				2014	\$0.13
				2013	\$0.31
				2010	ψυ.υ ι





District Fund	Account	Description	Year	Period Revenue
	55-0003-27102	Interest Revenue	2012	\$0.24
			2011	\$0.18
			2010	\$0.19
			2009	\$0.42
			2008	\$0.63
			2007	\$0.46
			2006	\$0.24
			2005	\$0.21
			2004	\$0.22
			1999	\$0.17
	55-0003-27103	Refund Interest Revenue	2022	(\$5.14)
			Fund Total:	\$79,837.83
			District Total:	\$227,402.93
			Totals by Year: 2022	\$225,601.18
			2021	\$1,184.14
			2020	\$317.06
			2019	\$198.86
			2018	\$49.12
			2017	\$22.22
			2016	\$9.67
			2015	\$1.09
			2014	\$0.99
			2013	\$2.22
			2012	\$1.50
			2011	\$1.01
			2010	\$1.03
			2009	\$2.25
			2008	\$3.37
			2007	\$2.50
			2006	\$1.31
			2005	\$1.08
			2004	\$1.12
			2000	\$0.42
			1999	\$0.79



District	Fund	Account	Description	Year	Period Revenue
PLEASA	NT HILL	RURAL FIRE PROTECTION DIST			
	60-6048	PLEASANT HILL RFPD			
		60-6048-27101	Revenue	2022	\$57,903.95
				2021	\$276.59
				2020	\$67.80
				2019	\$38.72
				2018	\$9.19
				2017	\$4.06
				2016	\$1.79
				2015	\$0.19
				2014	\$0.16
				2013	\$0.33
				2012	\$0.21
				2011	\$0.13
				2010	\$0.12
				2009	\$0.26
				2008	\$0.29
				2007	\$0.29
				2006	\$0.14
				2005	\$0.11
				2004	\$0.11
				2000	\$0.09
				1999	\$0.06
		60-6048-27102	Interest Revenue	2021	\$13.03
				2020	\$8.73
				2019	\$8.06
				2018	\$2.90
				2017	\$1.87
				2016	\$0.73
			2015	\$0.08	
				2014	\$0.10
				2013	\$0.20
				2012	\$0.14
				2011	\$0.10
				2010	\$0.11
				2009	\$0.25
				2008	\$0.29
				2007	\$0.31
				2006	\$0.16
				2005	\$0.14
				2004	\$0.14
				2000	\$0.14
				1999	\$0.10
		60-6048-27103	Refund Interest Revenue	2022	(\$3.49)
				Fund Total:	\$58,338.68



Distric	t Total:	\$58,338.68
Totals by Year:	2022	\$57,900.46
	2021	\$289.62
	2020	\$76.53
	2019	\$46.78
	2018	\$12.09
	2017	\$5.93
	2016	\$2.52
	2015	\$0.27
	2014	\$0.26
	2013	\$0.53
	2012	\$0.35
	2011	\$0.23
	2010	\$0.23
	2009	\$0.51
	2008	\$0.58
	2007	\$0.60
	2006	\$0.30
	2005	\$0.25
	2004	\$0.25
	2000	\$0.23
	1999	\$0.16



District F	und	Account	Description	Year	Period Revenue
SANTA CL	ARA RI	JRAL FIRE PROTECTION DIST			
6	0-6052	SANTA CLARA RFPD			
		60-6052-27101	Revenue	2022	\$147,873.19
				2021	\$717.64
				2020	\$177.71
				2019	\$102.95
				2018	\$24.56
				2017	\$10.69
				2016	\$4.76
				2015	\$0.50
				2014	\$0.32
				2013	\$1.01
				2012	\$0.62
				2011	\$0.41
				2010	\$0.40
				2009	\$0.82
				2008	\$0.60
				2007	\$0.61
				2006	\$0.30
				2005	\$0.24
				2004	\$0.25
				2000	\$0.19
				1999	\$0.15
		60-6052-27102	Interest Revenue	2021	\$33.85
				2020	\$22.88
				2019	\$21.51
				2018	\$7.74
				2017	\$4.84
				2016	\$1.94
				2015	\$0.25
				2014	\$0.17
				2013	\$0.63
				2012	\$0.43
				2011	\$0.33
				2010	\$0.34
				2009	\$0.76
				2008	\$0.59
				2007	\$0.64
				2006	\$0.35
				2005	\$0.29
				2004	\$0.31
				2000	\$0.30
				1999	\$0.24
		60-6052-27103	Refund Interest Revenue	2022	(\$9.15)
				Fund Total:	\$149,007.16



Distric	t Total:	\$149,007.16
Totals by Year:	2022	\$147,864.04
	2021	\$751.49
	2020	\$200.59
	2019	\$124.46
	2018	\$32.30
	2017	\$15.53
	2016	\$6.70
	2015	\$0.75
	2014	\$0.49
	2013	\$1.64
	2012	\$1.05
	2011	\$0.74
	2010	\$0.74
	2009	\$1.58
	2008	\$1.19
	2007	\$1.25
	2006	\$0.65
	2005	\$0.53
	2004	\$0.56
	2000	\$0.49
	1999	\$0.39



District	Fund	Account	Description	Year	Period Revenue
SIUSLA	W VALLE	Y FIRE & RESCUE			
	60-6056	SIUSLAW VALLEY FIRE & RESCUE			
		60-6056-27101	Revenue	2022	\$380,910.97
				2021	\$1,852.64
				2020	\$451.55
				2019	\$260.43
				2018	\$45.52
				2017	\$19.58
				2016	\$8.74
				2015	\$0.95
				2014	\$0.82
				2013	\$1.37
				2012	\$0.84
				2011	\$0.57
				2010	\$0.42
				2009	\$0.87
				2008	\$1.03
				2007	\$1.00
				2006	\$0.48
				2005	\$0.37
				2004	\$0.36
				2000	\$0.26
				1999	\$0.20
		60-6056-27102	Interest Revenue	2021	\$87.38
				2020	\$58.18
				2019	\$54.38
				2018	\$14.40
				2017	\$8.90
				2016	\$3.56
				2015	\$0.45
				2014	\$0.45
				2013	\$0.85
				2012	\$0.57
				2011	\$0.42
				2010	\$0.36
				2009	\$0.80
				2008	\$1.00
				2007	\$1.06
				2006	\$0.55
				2005	\$0.45
				2004	\$0.47
				2002	\$0.01
				2000	\$0.42
				1999	\$0.32
		60-6056-27103	Refund Interest Revenue	2022	(\$22.69)
		60-6056-27203	In Lieu Of	2022	\$781.33
				Fund Total:	\$384,552.59



Distric	t Total:	\$384,552.59
Totals by Year:	2022	\$381,669.61
	2021	\$1,940.02
	2020	\$509.73
	2019	\$314.81
	2018	\$59.92
	2017	\$28.48
	2016	\$12.30
	2015	\$1.40
	2014	\$1.27
	2013	\$2.22
	2012	\$1.41
	2011	\$0.99
	2010	\$0.78
	2009	\$1.67
	2008	\$2.03
	2007	\$2.06
	2006	\$1.03
	2005	\$0.82
	2004	\$0.83
	2002	\$0.01
	2000	\$0.68
	1999	\$0.52



District	Fund	Account	Description	Year	Period Revenue
SOUTH	LANE CO	DUNTY FIRE & RESCL	JE		
	60-606	5 SOUTH LANE COL	UNTY FIRE & RESCUE		
		60-6065-27101	Revenue	2022	\$439,953.23
				2021	\$2,110.09
				2020	\$609.26
				2019	\$349.85
				2018	\$83.98
				2017	\$36.52
				2016	\$16.18
				2015	\$1.44
				2014	\$1.21
				2013	\$2.46
				2012	\$1.12
				2011	\$0.77
				2010	\$0.70
				2009	\$1.46
				2008	\$1.64
				2007	\$1.62
				2006	\$0.78
				2005	\$0.60
				2004	\$0.58
		60-6065-27102	Interest Revenue	2021	\$99.50
				2020	\$78.46
				2019	\$73.05
				2018	\$26.53
				2017	\$16.57
			2016	\$6.59	
			2015	\$0.69	
			2014	\$0.67	
				2013	\$1.54
				2012	\$0.79
				2011	\$0.58
				2010	\$0.60
				2009	\$1.34
				2008	\$1.62
				2007	\$1.72
				2006	\$0.88
				2005	\$0.73
				2004	\$0.75
		60-6065-27103	Refund Interest Revenue	2022	(\$29.63)
		60-6065-27203	In Lieu Of	2022	\$1,918.95
				Fund Total:	\$445,375.42



Distric	t Total:	\$445,375.42
Totals by Year:	2022	\$441,842.55
	2021	\$2,209.59
	2020	\$687.72
	2019	\$422.90
	2018	\$110.51
	2017	\$53.09
	2016	\$22.77
	2015	\$2.13
	2014	\$1.88
	2013	\$4.00
	2012	\$1.91
	2011	\$1.35
	2010	\$1.30
	2009	\$2.80
	2008	\$3.26
	2007	\$3.34
	2006	\$1.66
	2005	\$1.33
	2004	\$1.33



Run: 11/4/2022 12:55:20 PM

# Fund Revenue Distribution For Period

From 10-01-2022 To 10-31-2022

District	Fund	Account	Description	Year	Period Revenue
SOUTHE	RN LAN	E COUNTY FIRE PROT	ECTION DIS		
	60-6064	SOUTHERN LANE	COUNTY FIRE PROTECTION DISTRICT		
		60-6064-27101	Revenue	2000	\$0.15
				1999	\$0.12
		60-6064-27102	Interest Revenue	2000	\$0.25
				1999	\$0.19
				Fund Total:	\$0.71
				District Total:	\$0.71
				Totals by Year: 2000	\$0.40
				1999	\$0.31



District	Fund	Account	Description	Year	Period Revenue
SWISSH	OME DE	ADWOOD RURAL FIRE PROTECTION			
	60-6068				
		60-6068-27101	Revenue	2022	\$10,925.52
				2021	\$52.29
				2020	\$12.87
				2019	\$7.44
				2018	\$1.38
				2017	\$0.60
				2016	\$0.27
				2015	\$0.02
				2014	\$0.02
				2013	\$0.05
				2012	\$0.02
				2011	\$0.02
				2010	\$0.02
				2009	\$0.04
				2008	\$0.05
				2007	\$0.05
				2006	\$0.02
				2005	\$0.02
				2004	\$0.02
				2000	\$0.01
				1999	\$0.01
		60-6068-27102	Interest Revenue	2021	\$2.44
				2020	\$1.65
				2019	\$1.54
				2018	\$0.43
				2017	\$0.27
				2016	\$0.11
				2015	\$0.01
				2014	\$0.01
				2013	\$0.03
				2012	\$0.01
				2011	\$0.02
				2010	\$0.02
				2009	\$0.04
				2008	\$0.06
				2007	\$0.06
				2006	\$0.03
				2005	\$0.03
				2004	\$0.03
				2000	\$0.03
				1999	\$0.02
		60-6068-27103	Refund Interest Revenue	2022	(\$0.65)
				Fund Total:	\$11,006.93




Distric	t Total:	\$11,006.93
Totals by Year:	2022	\$10,924.87
	2021	\$54.73
	2020	\$14.52
	2019	\$8.98
	2018	\$1.81
	2017	\$0.87
	2016	\$0.38
	2015	\$0.03
	2014	\$0.03
	2013	\$0.08
	2012	\$0.03
	2011	\$0.04
	2010	\$0.04
	2009	\$0.08
	2008	\$0.11
	2007	\$0.11
	2006	\$0.05
	2005	\$0.05
	2004	\$0.05
	2000	\$0.04
	1999	\$0.03



District	Fund	Account	Description	Year	Period Revenue
UPPER	MCKENZ	IE RURAL FIRE PROTECTION DIS			
	60-607	5 UPPER MCKENZIE RFPD			
		60-6075-27101	Revenue	2022	\$30,168.73
				2021	\$143.80
				2020	\$41.36
				2019	\$23.21
				2018	\$5.49
				2017	\$2.43
				2016	\$1.08
				2015	\$0.12
				2014	\$0.10
				2013	\$0.20
				2012	\$0.09
				2011	\$0.05
				2010	\$0.05
				2009	\$0.11
				2008	\$0.11
				2007	\$0.11
				2006	\$0.03
				2005	\$0.04
				2004	\$0.04
				2000	\$0.03
				1999	\$0.02
		60-6075-27102	Interest Revenue	2021	\$6.79
				2020	\$5.31
				2019	\$4.84
				2018	\$1.72
				2017	\$1.12
				2016	\$0.44
				2015	\$0.05
				2014	\$0.05
				2013	\$0.12
				2012	\$0.06
				2011	\$0.04
				2010	\$0.04
				2009	\$0.11
				2008	\$0.11
				2007	\$0.12
				2006	\$0.03
				2005	\$0.05
				2004	\$0.05 \$0.05
				2004	\$0.05 \$0.05
				1999	\$0.03 \$0.04
		60-6075-27103	Refund Interest Revenue	2022	(\$1.98)
				Fund Total:	\$30,406.36



District Total:		\$30,406.36
Totals by Year:	2022	\$30,166.75
	2021	\$150.59
	2020	\$46.67
	2019	\$28.05
	2018	\$7.21
	2017	\$3.55
	2016	\$1.52
	2015	\$0.17
	2014	\$0.15
	2013	\$0.32
	2012	\$0.15
	2011	\$0.09
	2010	\$0.09
	2009	\$0.22
	2008	\$0.22
	2007	\$0.23
	2006	\$0.06
	2005	\$0.09
	2004	\$0.09
	2000	\$0.08
	1999	\$0.06



District	Fund	Account	Description	Year	Period Revenue
WILLAK	ENZIE R	URAL FIRE PROTECTION DIST			
	60-6080				
		60-6080-27101	Revenue	2022	\$79,799.25
				2021	\$382.33
				2020	\$97.02
				2019	\$56.14
				2018	\$13.38
				2017	\$5.79
				2016	\$2.59
				2015	\$0.28
				2014	\$0.24
				2013	\$0.53
				2012	\$0.34
				2011	\$0.23
				2010	\$0.22
				2009	\$0.45
				2008	\$0.50
				2007	\$0.51
				2006	\$0.25
				2005	\$0.20
				2004	\$0.21
				2000	\$0.10
			_	1999	\$0.07
		60-6080-27102	Interest Revenue	2021	\$18.03
				2020	\$12.50
				2019	\$11.70
				2018	\$4.23
				2017	\$2.64
				2016	\$1.05
				2015	\$0.14
				2014	\$0.14
				2013	\$0.32
				2012	\$0.24
				2011	\$0.18
				2010	\$0.18
				2009	\$0.42
				2008	\$0.49
				2007	\$0.53
				2006	\$0.28
				2005	\$0.24
				2004	\$0.26
				2000	\$0.16
				1999	\$0.12
		60-6080-27103	Refund Interest Revenue	2022	(\$4.94)
				Fund Total:	\$80,409.54



District Total:		\$80,409.54
Totals by Year:	2022	\$79,794.31
	2021	\$400.36
	2020	\$109.52
	2019	\$67.84
	2018	\$17.61
	2017	\$8.43
	2016	\$3.64
	2015	\$0.42
	2014	\$0.38
	2013	\$0.85
	2012	\$0.58
	2011	\$0.41
	2010	\$0.40
	2009	\$0.87
	2008	\$0.99
	2007	\$1.04
	2006	\$0.53
	2005	\$0.44
	2004	\$0.47
	2000	\$0.26
	1999	\$0.19



District	Fund	Account	Description	Year	Period Revenue
ZUMWA	LT RURA	AL FIRE PROTECTION DISTRICT			
	60-6084	ZUMWALT RFPD			
		60-6084-27101	Revenue	2022	\$44,483.60
				2021	\$219.58
				2020	\$53.01
				2019	\$30.77
				2018	\$7.51
				2017	\$3.24
				2016	\$1.48
				2015	\$0.15
				2014	\$0.13
				2013	\$0.25
				2012	\$0.14
				2011	\$0.10
				2010	\$0.10
				2009	\$0.20
				2008	\$0.24
				2007	\$0.24
				2006	\$0.13
				2005	\$0.10
				2004	\$0.10
				2000	\$0.06
				1999	\$0.04
		60-6084-27102	Interest Revenue	2021	\$10.35
				2020	\$6.80
				2019	\$6.45
				2018	\$2.39
				2017	\$1.48
				2016	\$0.60
				2015	\$0.06
				2014	\$0.06
				2013	\$0.16
				2012	\$0.12
				2011	\$0.07
				2010	\$0.08
				2009	\$0.20
				2008	\$0.25
				2007	\$0.27
				2006	\$0.15
				2005	\$0.12
				2004	\$0.13
				2000	\$0.10
				1999	\$0.07
		60-6084-27103	Refund Interest Revenue	2022	(\$2.76)
				Fund Total:	\$44,828.32



Distric	t Total:	\$44,828.32
Totals by Year:	2022	\$44,480.84
	2021	\$229.93
	2020	\$59.81
	2019	\$37.22
	2018	\$9.90
	2017	\$4.72
	2016	\$2.08
	2015	\$0.21
	2014	\$0.19
	2013	\$0.41
	2012	\$0.26
	2011	\$0.17
	2010	\$0.18
	2009	\$0.40
	2008	\$0.49
	2007	\$0.51
	2006	\$0.28
	2005	\$0.22
	2004	\$0.23
	2000	\$0.16
	1999	\$0.11



District	Fund	Account	Description	Year	Period Revenue
FERN R	IDGE LIB	RARY DISTRICT			
	69-6925				
		69-6925-27101	Revenue	2022	\$100,504.98
				2021	\$481.06
				2020	\$116.86
				2019	\$67.04
				2018	\$15.81
				2017	\$6.89
				2016	\$2.61
				2015	\$0.27
				2014	\$0.23
				2013	\$0.46
				2012	\$0.31
				2011	\$0.22
				2010	\$0.21
				2009	\$0.42
				2008	\$0.46
				2007	\$0.46
				2006	\$0.22
				2005	\$0.17
				2004	\$0.09
				2000	\$0.10
				1999	\$0.07
		69-6925-27102	Interest Revenue	2021	\$22.69
				2020	\$15.03
				2019	\$13.99
				2018	\$5.01
				2017	\$3.13
				2016	\$1.07
				2015	\$0.14
				2014	\$0.13
				2013	\$0.27
				2012	\$0.21
				2011	\$0.17
				2010	\$0.17
				2009	\$0.38
				2008	\$0.45
				2007	\$0.48
				2006	\$0.24
				2005	\$0.20
				2004	\$0.12
				2000	\$0.16
				1999	\$0.12
		69-6925-27103	Refund Interest Revenue	2022	(\$6.02)
		69-6925-27203	In Lieu Of	2022	\$312.64
				Fund Total:	\$101,569.72



District Total:		\$101,569.72
Totals by Year:	2022	\$100,811.60
	2021	\$503.75
	2020	\$131.89
	2019	\$81.03
	2018	\$20.82
	2017	\$10.02
	2016	\$3.68
	2015	\$0.41
	2014	\$0.36
	2013	\$0.73
	2012	\$0.52
	2011	\$0.39
	2010	\$0.38
	2009	\$0.80
	2008	\$0.91
	2007	\$0.94
	2006	\$0.46
	2005	\$0.37
	2004	\$0.21
	2000	\$0.26
	1999	\$0.19



District Fund	I Account	Description	Year	Period Revenue
LANE LIBRAR	Y DISTRICT			
69-69	950 LANE LIBRARY DISTRICT			
	69-6950-27101	Revenue	2022	\$60,965.55
			2021	\$293.75
			2020	\$72.19
			2019	\$41.77
			2018	\$9.86
			2017	\$4.23
			2016	\$1.87
			2015	\$0.20
			2014	\$0.16
			2013	\$0.35
			2012	\$0.25
			2011	\$0.14
			2010	\$0.13
			2009	\$0.27
			2008	\$0.31
			2007	\$0.29
			2006	\$0.15
			2005	\$0.11
	69-6950-27102	Interest Revenue	2021	\$13.85
			2020	\$9.31
			2019	\$8.71
			2018	\$3.13
			2017	\$1.90
			2016	\$0.76
			2015	\$0.08
			2014	\$0.10
			2013	\$0.22
			2012	\$0.15
			2011	\$0.11
			2010	\$0.11
			2009	\$0.26
			2008	\$0.32
			2007	\$0.33
			2006	\$0.17
			2005	\$0.14
	69-6950-27103	Refund Interest Revenue	2022	(\$3.72)
	69-6950-27203	In Lieu Of	2022	\$346.56
			Fund Total:	\$61,774.07



District Fund Account Description Year **Period Revenue District Total:** \$61,774.07 2022 \$61,308.39 Totals by Year: 2021 \$307.60 2020 \$81.50 2019 \$50.48 2018 \$12.99 2017 \$6.13 2016 \$2.63 2015 \$0.28 2014 \$0.26 2013 \$0.57 2012 \$0.40 2011 \$0.25 2010 \$0.24 2009 \$0.53 2008 \$0.63

2007

2006

2005

\$0.62

\$0.32

\$0.25



District	Fund	Account	Description	Year	Period Revenue
SIUSLA	W PUBLI	C LIBRARY DISTRICT			
	69-6975				
		69-6975-27101	Revenue	2022	\$141,857.37
				2021	\$685.95
				2020	\$167.23
				2019	\$96.64
				2018	\$22.79
				2017	\$9.88
				2016	\$4.40
				2015	\$0.47
				2014	\$0.40
				2013	\$0.84
				2012	\$0.54
				2011	\$0.36
				2010	\$0.35
				2009	\$0.72
				2008	\$0.91
				2007	\$0.90
				2006	\$0.44
				2005	\$0.34
				2004	\$0.34
				2000	\$0.25
				1999	\$0.19
		69-6975-27102	Interest Revenue	2021	\$32.37
				2020	\$21.52
				2019	\$20.16
				2018	\$7.20
				2017	\$4.49
				2016	\$1.79
				2015	\$0.23
				2014	\$0.22
				2013	\$0.53
				2012	\$0.39
				2011	\$0.28
				2010	\$0.30
				2009	\$0.65
				2008	\$0.92
				2007	\$0.97
				2006	\$0.51
				2005	\$0.42
				2004	\$0.44
				2000	\$0.41
				1999	\$0.31
		69-6975-27103	Refund Interest Revenue	2022	(\$8.65)
		69-6975-27203	In Lieu Of	2022	\$261.92
				Fund Total:	\$143,198.69



District Total:		\$143,198.69
Totals by Year:	2022	\$142,110.64
	2021	\$718.32
	2020	\$188.75
	2019	\$116.80
	2018	\$29.99
	2017	\$14.37
	2016	\$6.19
	2015	\$0.70
	2014	\$0.62
	2013	\$1.37
	2012	\$0.93
	2011	\$0.64
	2010	\$0.65
	2009	\$1.37
	2008	\$1.83
	2007	\$1.87
	2006	\$0.95
	2005	\$0.76
	2004	\$0.78
	2000	\$0.66
	1999	\$0.50



District	Fund	Account	Description	Year	Period Revenue
RIVER F	ROAD PA	RK & RECREATION DISTRICT			
	70-7010	RIVER ROAD PARK & RECREATION	NDISTRICT		
		70-7010-27101	Revenue	2022	\$269,318.04
				2021	\$1,308.98
				2020	\$323.79
				2019	\$187.30
				2018	\$44.85
				2017	\$19.38
				2016	\$8.68
				2015	\$0.92
				2014	\$0.87
				2013	\$1.84
				2012	\$1.18
				2011	\$0.79
				2010	\$0.75
				2009	\$1.50
				2008	\$1.56
				2007	\$1.56
				2006	\$0.78
				2005	\$0.62
				2004	\$0.65
				2000	\$0.51
				1999	\$0.40
		70-7010-27102	Interest Revenue	2021	\$61.74
				2020	\$41.71
				2019	\$39.12
				2018	\$14.16
				2017	\$8.78
				2016	\$3.53
				2015	\$0.45
				2014	\$0.49
				2013	\$1.15
				2012	\$0.82
				2011	\$0.60
				2010	\$0.62
				2009	\$1.38
				2008	\$1.54
				2007	\$1.65
				2006	\$0.88
				2005	\$0.75
				2004	\$0.83
				2002	\$0.01
				2000	\$0.79
				1999	\$0.64
		70-7010-27103	Refund Interest Revenue	2022	(\$16.69)
				Fund Total:	\$271,389.90



Distric	t Total:	\$271,389.90
Totals by Year:	2022	\$269,301.35
	2021	\$1,370.72
	2020	\$365.50
	2019	\$226.42
	2018	\$59.01
	2017	\$28.16
	2016	\$12.21
	2015	\$1.37
	2014	\$1.36
	2013	\$2.99
	2012	\$2.00
	2011	\$1.39
	2010	\$1.37
	2009	\$2.88
	2008	\$3.10
	2007	\$3.21
	2006	\$1.66
	2005	\$1.37
	2004	\$1.48
	2002	\$0.01
	2000	\$1.30
	1999	\$1.04



District	Fund	Account	Description	Year	Period Revenue
WILLAN	IALANE	PARK & RECREATION DIST	RICT		
	70-7020	WILLAMALANE PARK &	RECREATION DISTRICT		
		70-7020-27101	Revenue	2022	\$1,560,347.51
				2021	\$7,526.06
				2020	\$1,870.17
				2019	\$1,104.54
				2018	\$265.26
				2017	\$115.60
				2016	\$52.01
				2015	\$5.58
				2014	\$5.00
				2013	\$10.40
				2012	\$5.58
				2011	\$3.67
				2010	\$3.48
				2009	\$7.23
				2008	\$8.54
				2007	\$8.67
				2006	\$4.20
				2005	\$3.44
				2004	\$3.42
				2002	\$0.03
				2000	\$2.53
				1999	\$1.93
		70-7020-27102	Interest Revenue	2021	\$354.91
				2020	\$240.86
				2019	\$230.61
				2018	\$83.82
				2017	\$52.45
				2016	\$21.20
				2015	\$2.69
				2014	\$2.77
				2013	\$6.49
				2012	\$3.87
				2011	\$2.83
				2010	\$2.91
				2009	\$6.62
				2008	\$8.50
				2007	\$9.17
				2006	\$4.75
				2005	\$4.15
				2004	\$4.36
				2002	\$0.05
				2000	\$3.99
				1999	\$3.13
		70-7020-27103	Refund Interest Revenue	2022	(\$97.00)
		70-7020-27203	In Lieu Of	2022	\$6,027.11
				Fund Total:	\$1,578,335.09



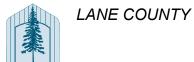
Distric	t Total:	\$1,578,335.09
Totals by Year:	2022	\$1,566,277.62
	2021	\$7,880.97
	2020	\$2,111.03
	2019	\$1,335.15
	2018	\$349.08
	2017	\$168.05
	2016	\$73.21
	2015	\$8.27
	2014	\$7.77
	2013	\$16.89
	2012	\$9.45
	2011	\$6.50
	2010	\$6.39
	2009	\$13.85
	2008	\$17.04
	2007	\$17.84
	2006	\$8.95
	2005	\$7.59
	2004	\$7.78
	2002	\$0.08
	2000	\$6.52
	1999	\$5.06



OREGON	`-		10111 10-01-2022 10 10-31-2022			
District	Fund	Account	Description		Year	Period Revenue
ALSEA S	SCHOOL	DISTRICT 7J				
	45-4114	ALSEA SCHOOL DISTRICT 7J				
		45-4114-27101	Revenue		2022	\$1,736.25
					2021	\$8.87
					2020	\$1.63
					2019	\$0.96
					2018	\$0.22
					2017	\$0.09
					2016	\$0.04
					2005	\$0.01
		45-4114-27102	Interest Revenue		2021	\$0.65
					2020	\$0.29
					2019	\$0.28
					2018	\$0.11
					2017	\$0.06
					2016	\$0.03
					2007	\$0.02
					2006	\$0.01
					2005	\$0.01
					2004	\$0.01
		45 4444 07400	Defend Interest December		2000	\$0.01
		45-4114-27103	Refund Interest Revenue		2022	(\$0.09)
				Fund	d Total:	\$1,749.46
				Distric	t Total:	\$1,749.46
				Totals by Year:	2022	\$1,736.16
					2021	\$9.52
					2020	\$1.92
					2019	\$1.24
					2018	\$0.33
					2017	\$0.15
					2016	\$0.07
					2007	\$0.02
					2006	\$0.01
					2005	\$0.02
					2004	\$0.01

\$0.01

2000



District F	und	Account	Description	Year	Period Revenue
BETHEL S	СНООІ	_ DISTRICT 52			
4	5-4052	BETHEL SCHOOL DISTRICT 52			
		45-4052-27101	Revenue	2022	\$2,319,247.32
				2021	\$11,093.59
				2020	\$2,736.21
				2019	\$1,581.74
				2018	\$374.05
				2017	\$159.32
				2016	\$69.02
				2015	\$9.94
				2014	\$8.44
				2013	\$17.03
				2012	\$11.13
				2011	\$7.40
				2010	\$7.14
				2009	\$16.73
				2008	\$19.13
				2007	\$18.07
				2006	\$8.79
				2005	\$6.82
				2004	\$6.91
				2002	\$0.07
				2000	\$5.11
				1999	\$4.02
		45-4052-27102	Interest Revenue	2021	\$814.15
				2020	\$535.30
				2019	\$499.18
				2018	\$166.93
				2017	\$99.77
				2016	\$43.77
				2015	\$7.43
				2014	\$7.25
				2013	\$16.54
				2012	\$12.08
				2011	\$8.81
				2010	\$9.30
				2009	\$23.85
				2008	\$28.82
				2007	\$29.76
				2006	\$15.49
				2005	\$12.76
				2004	\$13.73
				2002	\$0.15
				2000	\$12.58
				1999	\$10.12
		45-4052-27103	Refund Interest Revenue	2022	(\$140.60)
				Fund Total:	\$2,337,635.15
4	7-4521	BETHEL SCHOOL DISTRICT 52 BOI	ND		
		47-4521-27101	Revenue	2022	\$795,180.14
				2021	\$3,953.87
				2020	\$1,003.09
				2019	\$494.08
				2018	\$115.76





# Fund Revenue Distribution For Period

From 10-01-2022 To 10-31-2022

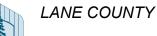
District Fund	Account	Description	Year	Period Revenue
	47-4521-27101	Revenue	2017	\$50.92
			2016	\$22.31
	47-4521-27102	Interest Revenue	2021	\$290.18
			2020	\$196.21
			2019	\$155.92
			2018	\$51.66
			2017	\$31.88
			2016	\$14.15
	47-4521-27103	Refund Interest Revenue	2022	(\$48.46)
			Fund Total:	\$801,511.71
			District Total:	\$3,139,146.86
			Totals by Year: 2022	\$3,114,238.40
			2021	\$16,151.79
			2020	\$4,470.81
			2019	\$2,730.92
			2018	\$708.40
			2017	\$341.89
			2016	\$149.25
			2015	\$17.37
			2014	\$15.69
			2013	\$33.57
			2012	\$23.21
			2011	\$16.21
			2010	\$16.44
			2009	\$40.58
			2008	\$47.95
			2007	\$47.83
			2006	\$24.28
			2005	\$19.58
			2004	\$20.64
			2002	\$0.22
			2000	\$17.69
			1999	\$14.14



District	Fund	Account	Description	Year	Period Revenue
BLACHI	Y SCHO	OL DISTRICT 90			
	45-4090				
		45-4090-27101	Revenue	2022	\$44,900.01
				2021	\$215.18
				2020	\$51.50
				2019	\$29.86
				2018	\$6.96
				2017	\$3.03
				2016	\$1.34
				2015	\$0.14
				2014	\$0.12
				2013	\$0.24
				2012	\$0.14
				2011	\$0.10
				2010	\$0.10
				2009	\$0.20
				2008	\$0.24
				2007	\$0.24
				2006	\$0.12
				2005	\$0.09
				2004	\$0.09
				2000	\$0.08
				1999	\$0.05
		45-4090-27102	Interest Revenue	2021	\$15.75
				2020	\$10.05
				2019	\$9.43
				2018	\$3.11
				2017	\$1.90
				2016	\$0.85
				2015	\$0.12
				2014	\$0.11
				2013	\$0.24
				2012	\$0.17
				2011	\$0.12
				2010	\$0.13
				2009	\$0.31
				2008	\$0.39
				2007	\$0.42
				2006	\$0.21
				2005	\$0.18
				2004	\$0.18
				2000	\$0.18
				1999	\$0.12
		45-4090-27103	Refund Interest Revenue	2022	(\$2.68)
				Fund Total:	\$45,251.12



District Total:		\$45,251.12
Totals by Year:	2022	\$44,897.33
	2021	\$230.93
	2020	\$61.55
	2019	\$39.29
	2018	\$10.07
	2017	\$4.93
	2016	\$2.19
	2015	\$0.26
	2014	\$0.23
	2013	\$0.48
	2012	\$0.31
	2011	\$0.22
	2010	\$0.23
	2009	\$0.51
	2008	\$0.63
	2007	\$0.66
	2006	\$0.33
	2005	\$0.27
	2004	\$0.27
	2000	\$0.26
	1999	\$0.17



# LANE

District	Fund	Account	Description	Year	Period Revenue
CRESW	ELL SCH	IOOL DISTRICT 40			
	45-4040	CRESWELL SCHOOL DISTRICT 40			
		45-4040-27101	Revenue	2022	\$681,221.43
				2021	\$3,234.12
				2020	\$798.86
				2019	\$478.25
				2018	\$117.11
				2017	\$50.64
				2016	\$25.03
				2015	\$2.69
				2014	\$2.35
				2013	\$4.79
				2012	\$3.11
				2011	\$2.08
				2010	\$1.99
				2009	\$4.02
				2008	\$4.69
				2007	\$4.46
				2006	\$1.76
				2005	\$1.37
				2004	\$1.50
				2002	\$0.01
				2000	\$1.05
				1999	\$0.49
		45-4040-27102	Interest Revenue	2021	\$237.34
				2020	\$156.25
				2019	\$150.96
				2018	\$52.26
				2017	\$31.70
				2016	\$15.87
				2015	\$2.02
				2014	\$2.01
				2013	\$4.63
				2012	\$3.38
				2011	\$2.47
				2010	\$2.59
				2009	\$5.73
				2008	\$7.08
				2007	\$7.34
				2006	\$3.12
				2005	\$2.56
				2004	\$2.99
				2002	\$0.03
				2000	\$2.59
				1999	\$1.23
		45-4040-27103	Refund Interest Revenue	2022	(\$41.96)
		45-4040-27203	In Lieu Of	2022	\$3,829.34
				Fund Total:	\$690,443.33



Distric	t Total:	\$690,443.33
Totals by Year:	2022	\$685,008.81
	2021	\$3,471.46
	2020	\$955.11
	2019	\$629.21
	2018	\$169.37
	2017	\$82.34
	2016	\$40.90
	2015	\$4.71
	2014	\$4.36
	2013	\$9.42
	2012	\$6.49
	2011	\$4.55
	2010	\$4.58
	2009	\$9.75
	2008	\$11.77
	2007	\$11.80
	2006	\$4.88
	2005	\$3.93
	2004	\$4.49
	2002	\$0.04
	2000	\$3.64
	1999	\$1.72



District	Fund	Account	Description	Year	Period Revenue
CROW-	APPLEG	ATE-LORANE SCHOOL DIST	RICT 66		
	45-4066	6 CROW-APPLEGATE-LOF	RANE SCHOOL DISTRICT 66		
		45-4066-27101	Revenue	2022	\$260,298.63
				2021	\$1,234.50
				2020	\$296.31
				2019	\$167.13
				2018	\$39.45
				2017	\$16.42
				2016	\$6.23
				2015	\$0.65
				2014	\$0.55
				2013	\$1.10
				2012	\$0.72
				2011	\$0.53
				2010	\$0.51
				2009	\$1.09
				2008	\$1.28
				2007	\$1.28
				2006	\$0.61
				2005	\$0.45
				2004	\$0.44
				2000	\$0.40
				1999	\$0.27
		45-4066-27102	Interest Revenue	2021	\$90.59
				2020	\$57.95
				2019	\$52.78
				2018	\$17.58
				2017	\$10.28
				2016	\$3.95
				2015	\$0.48
				2014	\$0.47
				2013	\$1.06
				2012	\$0.77
				2011	\$0.62
				2010	\$0.66
				2009	\$1.56
				2008	\$1.96
				2007	\$2.08
				2006	\$1.08
				2005	\$0.83
				2004	\$0.87
				2002	\$0.01
				2000	\$0.99
				1999	\$0.69
		45-4066-27103	Refund Interest Revenue	2022	(\$15.17)
				Fund Total:	\$262,300.64



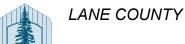
District Total:		\$262,300.64
Totals by Year:	2022	\$260,283.46
	2021	\$1,325.09
	2020	\$354.26
	2019	\$219.91
	2018	\$57.03
	2017	\$26.70
	2016	\$10.18
	2015	\$1.13
	2014	\$1.02
	2013	\$2.16
	2012	\$1.49
	2011	\$1.15
	2010	\$1.17
	2009	\$2.65
	2008	\$3.24
	2007	\$3.36
	2006	\$1.69
	2005	\$1.28
	2004	\$1.31
	2002	\$0.01
	2000	\$1.39
	1999	\$0.96



District	Fund	Account	Description	Year	Period Revenue
EUGENI	E SCHOO	OL DISTRICT 4J			
	45-4004	4 EUGENE SCHOOL DISTRICT 4J			
		45-4004-27101	Revenue	2022	\$18,163,223.39
				2021	\$79,149.08
				2020	\$20,971.48
				2019	\$12,025.23
				2018	\$2,618.94
				2017	\$1,108.44
				2016	\$483.80
				2015	\$51.66
				2014	\$43.60
				2013	\$86.70
				2012	\$52.12
				2011	\$36.62
				2010	\$35.96
				2009	\$79.78
				2008	\$88.43
				2007	\$87.93
				2006	\$43.61
				2005	\$32.81
				2004	\$30.06
				2002	\$0.30
				2000	\$20.94
				1999	\$14.25
		45-4004-27102	Interest Revenue	2021	\$5,808.78
				2020	\$4,102.52
				2019	\$3,795.03
				2018	\$1,168.65
				2017	\$694.14
				2016	\$306.84
				2015	\$38.65
				2014	\$37.43
				2013	\$84.11
				2012	\$56.56
				2011	\$43.63
				2010	\$46.93
				2009	\$113.67
				2008	\$135.97
				2007	\$144.70
				2006	\$76.88
				2005	\$61.47
				2004	\$59.69
				2002	\$0.67
				2000	\$51.51
				1999	\$35.87
		45-4004-27103	Refund Interest Revenue	2022	(\$1,037.41)
		45-4004-27203	In Lieu Of	2022	\$18,763.58
				Fund Total:	\$18,314,875.00



Distric	t Total:	\$18,314,875.00
Totals by Year:	2022	\$18,180,949.56
	2021	\$84,957.86
	2020	\$25,074.00
	2019	\$15,820.26
	2018	\$3,787.59
	2017	\$1,802.58
	2016	\$790.64
	2015	\$90.31
	2014	\$81.03
	2013	\$170.81
	2012	\$108.68
	2011	\$80.25
	2010	\$82.89
	2009	\$193.45
	2008	\$224.40
	2007	\$232.63
	2006	\$120.49
	2005	\$94.28
	2004	\$89.75
	2002	\$0.97
	2000	\$72.45
	1999	\$50.12



District	Fund	Account	Description	Year	Period Revenue
FERN R	IDGE SC	HOOL DISTRICT 28J			
	45-4028	FERN RIDGE SCHOOL DISTRICT 28	J		
		45-4028-27101	Revenue	2022	\$948,306.61
				2021	\$4,291.05
				2020	\$1,069.67
				2019	\$630.13
				2018	\$148.33
				2017	\$63.96
				2016	\$28.11
				2015	\$3.04
				2014	\$2.55
				2013	\$5.28
				2012	\$3.38
				2011	\$2.28
				2010	\$2.14
				2009	\$4.35
				2008	\$4.92
				2007	\$4.68
				2006	\$2.38
				2005	\$1.85
				2004	\$1.85
				2002	\$0.02
				2000	\$1.31
				1999	\$0.98
		45-4028-27102	Interest Revenue	2021	\$314.94
				2020	\$209.23
				2019	\$198.84
				2018	\$66.17
				2017	\$40.05
				2016	\$17.83
				2015	\$2.26
				2014	\$2.19
				2013	\$5.12
				2012	\$3.62
				2011	\$2.70
				2010	\$2.81
				2009	\$6.20
				2008	\$7.44
				2007	\$7.71
				2006	\$4.19
				2005	\$3.47
				2004	\$3.68
				2002	\$0.04
				2000	\$3.21
				1999	\$2.46
		45-4028-27103	Refund Interest Revenue	2022	(\$55.16)
		45-4028-27203	In Lieu Of	2022	\$2,685.67
				Fund Total:	\$958,113.54



District Total:		\$958,113.54
Totals by Year:	2022	\$950,937.12
	2021	\$4,605.99
	2020	\$1,278.90
	2019	\$828.97
	2018	\$214.50
	2017	\$104.01
	2016	\$45.94
	2015	\$5.30
	2014	\$4.74
	2013	\$10.40
	2012	\$7.00
	2011	\$4.98
	2010	\$4.95
	2009	\$10.55
	2008	\$12.36
	2007	\$12.39
	2006	\$6.57
	2005	\$5.32
	2004	\$5.53
	2002	\$0.06
	2000	\$4.52
	1999	\$3.44



# LANE COUNTY

District	Fund	Account	Description	Year	Period Revenue
HARRIS	BURG SC	HOOL DISTRICT 7			
	45-4055				
		45-4055-27102	Interest Revenue	2000	\$0.01
				1999	\$0.01
				Fund Total:	\$0.02
	45-4155				
		45-4155-27101	Revenue	2022	\$25,528.59
				2021	\$123.88
				2020	\$30.42
				2019	\$17.57
				2018	\$5.36
				2017	\$2.23
				2016	\$0.98
				2015	\$0.11
				2014	\$0.10
				2013 2012	\$0.18 \$0.11
				2012	\$0.11 \$0.07
				2010	\$0.07
				2010	\$0.07 \$0.15
				2009	\$0.18
				2007	\$0.18
				2007	\$0.09
				2005	\$0.07
				2003	\$0.07
				2000	\$0.06
				1999	\$0.03
		45-4155-27102	Interest Revenue	2021	\$9.11
		40 4 100 27 102	merest revende	2020	\$5.95
				2019	\$5.52
				2018	\$2.38
				2017	\$1.40
				2016	\$0.63
				2015	\$0.07
				2014	\$0.07
				2013	\$0.17
				2012	\$0.14
				2011	\$0.09
				2010	\$0.10
				2009	\$0.24
				2008	\$0.28
				2007	\$0.31
				2006	\$0.17
				2005	\$0.13
				2004	\$0.15
				2000	\$0.15
				1999	\$0.08
		45-4155-27103	Refund Interest Revenue	2022	(\$1.60)
	47 4444	HARRIORURO OCUCOL RIOTEICE		Fund Total:	\$25,736.04
	47-4111	HARRISBURG SCHOOL DISTRICT 47-4111-27101	Revenue	2022	\$8,345.54
				2021	\$42.21
				2020	\$10.43





### Fund Revenue Distribution For Period

From 10-01-2022 To 10-31-2022

District F	und	Account	Description		Year	Period Revenue
		47-4111-27101	Revenue		2019	\$6.50
		47-4111-27102	Interest Revenue		2021	\$3.09
					2020	\$2.02
					2019	\$2.07
		47-4111-27103	Refund Interest Revenue		2022	(\$0.49)
				Fund	l Total:	\$8,411.37
				Distric	t Total:	\$34,147.43
				Totals by Year:	2022	\$33,872.04
					2021	\$178.29
					2020	\$48.82
					2019	\$31.66
					2018	\$7.74
					2017	\$3.63
					2016	\$1.61
					2015	\$0.18
					2014	\$0.17
					2013	\$0.35
					2012	\$0.25
					2011	\$0.16
					2010	\$0.17
					2009	\$0.39
					2008	\$0.46
					2007	\$0.49
					2006	\$0.26
					2005	\$0.20
					2004	\$0.22
					2000	\$0.22

\$0.12

1999



District	Fund	Account	Description	Year	Period Revenue
JUNCTIO	ON CITY	SCHOOL DISTRICT 69			
	45-4069	JUNCTION CITY SCHOOL	DISTRICT 69		
		45-4069-27101	Revenue	2022	\$990,880.88
				2021	\$4,933.48
				2020	\$1,188.30
				2019	\$689.33
				2018	\$162.05
				2017	\$69.64
				2016	\$30.77
				2015	\$2.44
				2014	\$2.09
				2013	\$4.10
				2012	\$2.63
				2011	\$1.77
				2010	\$1.69
				2009	\$3.51
				2008	\$3.98
				2007	\$3.84
				2006	\$1.86
				2005	\$1.44
				2004	\$1.42
				2002	\$0.02
				2000	\$1.37
				1999	\$1.04
		45-4069-27102	Interest Revenue	2021	\$362.10
				2020	\$232.45
				2019	\$217.52
				2018	\$72.30
				2017	\$43.61
				2016	\$19.53
				2015	\$1.82
				2014	\$1.78
				2013	\$3.98
				2012	\$2.85
				2011	\$2.10
				2010	\$2.21
				2009	\$5.00
				2008	\$6.03
				2007	\$6.30
				2006	\$3.28
				2005	\$2.69
				2004	\$2.82
				2002	\$0.04
				2000	\$3.40
				1999	\$2.62
		45-4069-27103	Refund Interest Revenue	2022	(\$61.73)
		45-4069-27203	In Lieu Of	2022	\$2,354.75
				Fund Total:	\$1,001,275.10



Distric	t Total:	\$1,001,275.10
Totals by Year:	2022	\$993,173.90
	2021	\$5,295.58
	2020	\$1,420.75
	2019	\$906.85
	2018	\$234.35
	2017	\$113.25
	2016	\$50.30
	2015	\$4.26
	2014	\$3.87
	2013	\$8.08
	2012	\$5.48
	2011	\$3.87
	2010	\$3.90
	2009	\$8.51
	2008	\$10.01
	2007	\$10.14
	2006	\$5.14
	2005	\$4.13
	2004	\$4.24
	2002	\$0.06
	2000	\$4.77
	1999	\$3.66



District	Fund	Account	Description	Year	Period Revenue
LANE C	OMMUNI	TY COLLEGE			
	48-4180	LANE COMMUNITY COLLEGE			
		48-4180-27101	Revenue	2022	\$4,498,001.62
				2021	\$21,748.69
				2020	\$5,370.67
				2019	\$2,697.45
				2018	\$642.63
				2017	\$277.18
				2016	\$121.70
				2015	\$12.74
				2014	\$11.41
				2013	\$23.23
				2012	\$14.96
				2011	\$10.18
				2010	\$9.53
				2009	\$19.80
				2008	\$22.39
				2007	\$21.27
				2006	\$10.54
				2005	\$8.50
				2004	\$8.48
				2002	\$0.09
				2000	\$5.96
				1999	\$4.55
		48-4180-27102	Interest Revenue	2021	\$1,596.15
				2020	\$1,050.62
				2019	\$851.29
				2018	\$286.77
				2017	\$173.58
				2016	\$77.19
				2015	\$9.53
				2014	\$9.79
				2013	\$22.52
				2012	\$16.24
				2011	\$12.15
				2010	\$12.43
				2009	\$28.23
				2008	\$33.79
				2007	\$35.01
				2006	\$18.57
				2005	\$15.92
				2004	\$16.83
				2002	\$0.18
				2000	\$14.67
				1999	\$11.44
		48-4180-27103	Refund Interest Revenue	2022	(\$264.09)
		48-4180-27203	In Lieu Of	2022	\$7,385.38
				Fund Total:	\$4,540,457.76



District Fund Account Description Year Period Revenue

District Total: \$4,540,457.76

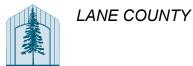
District Total:		\$4,540,457.76
Totals by Year:	2022	\$4,505,122.91
	2021	\$23,344.84
	2020	\$6,421.29
	2019	\$3,548.74
	2018	\$929.40
	2017	\$450.76
	2016	\$198.89
	2015	\$22.27
	2014	\$21.20
	2013	\$45.75
	2012	\$31.20
	2011	\$22.33
	2010	\$21.96
	2009	\$48.03
	2008	\$56.18
	2007	\$56.28
	2006	\$29.11
	2005	\$24.42
	2004	\$25.31
	2002	\$0.27
	2000	\$20.63
	1999	\$15.99



District	Fund	Account	Description	Year	Period Revenue
LANE E	DUCATIO	ON SERVICE DISTRICT			
	05-0000	LANE EDUCATION SERVICE D	ISTRICT		
		05-0000-27101	Revenue	2022	\$1,047,884.19
				2021	\$5,030.25
				2020	\$1,233.93
				2019	\$711.00
				2018	\$168.54
				2017	\$72.58
				2016	\$32.01
				2015	\$3.45
				2014	\$2.92
				2013	\$5.92
				2012	\$3.84
				2011	\$2.58
				2010	\$2.45
				2009	\$5.14
				2008	\$5.71
				2007	\$5.70
				2006	\$2.75
				2005	\$2.14
				2004	\$2.12
				2002	\$0.02
				2000	\$1.52
				1999	\$1.14
		05-0000-27102	Interest Revenue	2021	\$369.18
				2020	\$241.43
				2019	\$224.39
				2018	\$75.24
				2017	\$45.44
				2016	\$20.30
				2015	\$2.56
				2014	\$2.51
				2013	\$5.75
				2012	\$4.13
				2011	\$3.05
				2010	\$3.21
				2009	\$7.33
				2008	\$8.80
				2007	\$9.37
				2006	\$4.86
				2005	\$4.01
				2004	\$4.22
				2002	\$0.05
				2000	\$3.72
				1999	\$2.86
		05-0000-27103	Refund Interest Revenue	2022	(\$63.58)
		05-0000-27203	In Lieu Of	2022	\$1,708.67
				Fund Total:	\$1,057,867.40



Distric	t Total:	\$1,057,867.40
Totals by Year:	2022	\$1,049,529.28
	2021	\$5,399.43
	2020	\$1,475.36
	2019	\$935.39
	2018	\$243.78
	2017	\$118.02
	2016	\$52.31
	2015	\$6.01
	2014	\$5.43
	2013	\$11.67
	2012	\$7.97
	2011	\$5.63
	2010	\$5.66
	2009	\$12.47
	2008	\$14.51
	2007	\$15.07
	2006	\$7.61
	2005	\$6.15
	2004	\$6.34
	2002	\$0.07
	2000	\$5.24
	1999	\$4.00



District	Fund	Account	Description	Year	Period Revenue
LINCOL	N COUNT	TY SCHOOL DISTRICT 143			
	45-4143	LINCOLN COUNTY SCH	OOL DISTRICT		
		45-4143-27101	Revenue	2022	\$34,227.01
				2021	\$167.63
				2020	\$41.84
				2019	\$23.35
				2018	\$5.69
				2017	\$2.45
				2016	\$1.08
				2015	\$0.12
				2014	\$0.10
				2013	\$0.20
				2012	\$0.12
				2011	\$0.08
				2010	\$0.09
				2009	\$0.18
				2008	\$0.19
				2007	\$0.20
				2006	\$0.09
				2005	\$0.07
				2004 2000	\$0.06 \$0.05
				1999	\$0.05 \$0.04
		45-4143-27102	Interest Revenue	2021	\$0.04 \$12.29
		43-4143-27102	ilitelest ivevellae	2020	\$8.16
				2019	\$7.36
				2018	\$2.53
				2017	\$1.55
				2016	\$0.70
				2015	\$0.08
				2014	\$0.07
				2013	\$0.20
				2012	\$0.14
				2011	\$0.11
				2010	\$0.12
				2009	\$0.27
				2008	\$0.32
				2007	\$0.33
				2006	\$0.17
				2005	\$0.15
				2004	\$0.13
				2000	\$0.13
				1999	\$0.10
		45-4143-27103	Refund Interest Revenue	2022	(\$2.12)
				Fund Total:	\$34,503.43
	45-4165	LINCOLN COUNTY SCH	OOL DISTRICT 165		
		45-4165-27101	Revenue	2004	\$0.01
		45-4165-27102	Interest Revenue	2004	\$0.01
				2000	\$0.01
				1999	\$0.01
				Fund Total:	\$0.04
				runa total:	\$0.04



District Fund Account Description Year Period Revenue

District Total: \$34,503.47

Distric	t Total:	\$34,503.47
Totals by Year:	2022	\$34,224.89
	2021	\$179.92
	2020	\$50.00
	2019	\$30.71
	2018	\$8.22
	2017	\$4.00
	2016	\$1.78
	2015	\$0.20
	2014	\$0.17
	2013	\$0.40
	2012	\$0.26
	2011	\$0.19
	2010	\$0.21
	2009	\$0.45
	2008	\$0.51
	2007	\$0.53
	2006	\$0.26
	2005	\$0.22
	2004	\$0.21
	2000	\$0.19
	1999	\$0.15



District	Fund	Account	Description	Year	Period Revenue
LINN-BE	ENTON-L	INCOLN ESD			
	45-4170	LINN-BENTON-LINCOLN ESD			
		45-4170-27101	Revenue	2022	\$4,208.57
				2021	\$20.37
				2020	\$4.93
				2019	\$2.84
				2018	\$0.65
				2017	\$0.29
				2016	\$0.13
				2015	\$0.01
				2014	\$0.01
				2013	\$0.02
				2012	\$0.01
				2011	\$0.01
				2010	\$0.01
				2009	\$0.02
				2008	\$0.02
				2007	\$0.02
				2006	\$0.01
				2005	\$0.01
				2004	\$0.01
				2000 1999	\$0.01 \$0.01
		45-4170-27102	Interest Revenue	2021	\$0.01 \$1.49
		45-4170-27102	interest itevenue	2020	\$0.96
				2019	\$0.90
				2018	\$0.32
				2017	\$0.19
				2016	\$0.09
				2015	\$0.01
				2014	\$0.01
				2013	\$0.02
				2012	\$0.01
				2011	\$0.01
				2010	\$0.01
				2009	\$0.02
				2008	\$0.04
				2007	\$0.04
				2006	\$0.02
				2005	\$0.02
				2004	\$0.02
				2000	\$0.01
				1999	\$0.01
		45-4170-27103	Refund Interest Revenue	2022	(\$0.27)
				Fund Total:	\$4,241.89



District	t Total:	\$4,241.89
Totals by Year:	2022	\$4,208.30
	2021	\$21.86
	2020	\$5.89
	2019	\$3.74
	2018	\$0.97
	2017	\$0.48
	2016	\$0.22
	2015	\$0.02
	2014	\$0.02
	2013	\$0.04
	2012	\$0.02
	2011	\$0.02
	2010	\$0.02
	2009	\$0.04
	2008	\$0.06
	2007	\$0.06
	2006	\$0.03
	2005	\$0.03
	2004	\$0.03
	2000	\$0.02
	1999	\$0.02



District	Fund	Account	Description	Year	Period Revenue
LOWEL	L SCHOO	OL DISTRICT 71			
	45-4071	I LOWELL SCHOOL DISTRICT 71			
		45-4071-27101	Revenue	2022	\$214,841.19
				2021	\$1,032.14
				2020	\$243.11
				2019	\$140.21
				2018	\$32.96
				2017	\$11.71
				2016	\$4.89
				2015	\$0.50
				2014	\$0.42
				2013	\$0.86
				2012	\$0.58
				2011	\$0.39
				2010	\$0.37
				2009	\$0.78
				2008	\$0.87
				2007	\$0.88
				2006	\$0.42
				2005	\$0.32
				2004	\$0.35
				2000	\$0.26
				1999	\$0.18
		45-4071-27102	Interest Revenue	2021	\$75.75
				2020	\$47.55
				2019	\$44.26
				2018	\$14.69
				2017	\$7.32
				2016	\$3.11
				2015	\$0.39
				2014	\$0.37
				2013	\$0.84
				2012	\$0.65
				2011	\$0.48
				2010	\$0.49
				2009	\$1.13
				2008	\$1.37
				2007	\$1.46
				2006	\$0.75
				2005	\$0.60
				2004	\$0.70
				2002	\$0.01
				2000	\$0.65
				1999	\$0.46
		45-4071-27103	Refund Interest Revenue	2022	(\$12.53)
				Fund Total:	\$216,503.89



Distric	t Total:	\$216,503.89
Totals by Year:	2022	\$214,828.66
	2021	\$1,107.89
	2020	\$290.66
	2019	\$184.47
	2018	\$47.65
	2017	\$19.03
	2016	\$8.00
	2015	\$0.89
	2014	\$0.79
	2013	\$1.70
	2012	\$1.23
	2011	\$0.87
	2010	\$0.86
	2009	\$1.91
	2008	\$2.24
	2007	\$2.34
	2006	\$1.17
	2005	\$0.92
	2004	\$1.05
	2002	\$0.01
	2000	\$0.91
	1999	\$0.64



District	Fund	Account	Description	Year	Period Revenue
MAPLE	гон  сн	OOL DISTRICT 32			
	45-4032	MAPLETON SCHOOL DISTRICT 32			
		45-4032-27101	Revenue	2022	\$122,810.59
				2021	\$585.71
				2020	\$143.16
				2019	\$83.76
				2018	\$19.73
				2017	\$8.56
				2016	\$3.79
				2015	\$0.33
				2014	\$0.26
				2013	\$0.56
				2012	\$0.37
				2011	\$0.25
				2010	\$0.25
				2009	\$0.51
				2008	\$0.59
				2007	\$0.57
				2006	\$0.28
				2005	\$0.22
				2004	\$0.22
				2000	\$0.17
				1999	\$0.12
		45-4032-27102	Interest Revenue	2021	\$43.01
		.0 .002 202		2020	\$28.01
				2019	\$26.45
				2018	\$8.80
				2017	\$5.36
				2016	\$2.40
				2015	\$0.24
				2013	\$0.22
				2013	\$0.53
				2012	\$0.33 \$0.40
				2012	\$0.40 \$0.29
				2010	\$0.29 \$0.32
				2009	\$0.73
				2008	\$0.90
				2007	\$0.95 \$0.50
				2006	\$0.50 \$0.44
				2005	\$0.41
				2004	\$0.43
				2000	\$0.43
		45 4000 07400	B ( )	1999	\$0.30
		45-4032-27103	Refund Interest Revenue	2022	(\$7.42)
				Fund Total:	\$123,773.26



District Total:		\$123,773.26
Totals by Year:	2022	\$122,803.17
	2021	\$628.72
	2020	\$171.17
	2019	\$110.21
	2018	\$28.53
	2017	\$13.92
	2016	\$6.19
	2015	\$0.57
	2014	\$0.48
	2013	\$1.09
	2012	\$0.77
	2011	\$0.54
	2010	\$0.57
	2009	\$1.24
	2008	\$1.49
	2007	\$1.52
	2006	\$0.78
	2005	\$0.63
	2004	\$0.65
	2000	\$0.60
	1999	\$0.42



District	Fund	Account	Description	Year	Period Revenue
MARCO	LA SCHO	OOL DISTRICT 79J			
	45-4079	MARCOLA SCHOOL DISTRICT 79J			
		45-4079-27101	Revenue	2022	\$180,358.27
				2021	\$871.50
				2020	\$214.25
				2019	\$123.71
				2018	\$29.12
				2017	\$12.48
				2016	\$5.55
				2015	\$0.59
				2014	\$0.35
				2013	\$0.70
				2012	\$0.44
				2011	\$0.29
				2010	\$0.29
				2009	\$0.58
				2008	\$0.65
				2007	\$0.65
				2006	\$0.32
				2005	\$0.25
				2004	\$0.25
				2000	\$0.24
				1999	\$0.18
		45-4079-27102	Interest Revenue	2021	\$63.94
				2020	\$41.92
				2019	\$39.04
				2018	\$12.98
				2017	\$7.82
				2016	\$3.52
				2015	\$0.44
				2014	\$0.30
				2013	\$0.67
				2012	\$0.50
				2011	\$0.35
				2010	\$0.37
				2009	\$0.82
				2008	\$1.00
				2007	\$1.08
				2006	\$0.56
				2005	\$0.46
				2004	\$0.49
				2002	\$0.01
				2000	\$0.59
				1999	\$0.46
		45-4079-27103	Refund Interest Revenue	2022	(\$11.02)
				Fund Total:	\$181,786.96



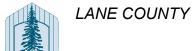
Distric	t Total:	\$181,786.96
Totals by Year:	2022	\$180,347.25
	2021	\$935.44
	2020	\$256.17
	2019	\$162.75
	2018	\$42.10
	2017	\$20.30
	2016	\$9.07
	2015	\$1.03
	2014	\$0.65
	2013	\$1.37
	2012	\$0.94
	2011	\$0.64
	2010	\$0.66
	2009	\$1.40
	2008	\$1.65
	2007	\$1.73
	2006	\$0.88
	2005	\$0.71
	2004	\$0.74
	2002	\$0.01
	2000	\$0.83
	1999	\$0.64



District	Fund	Account	Description	Year	Period Revenue
MCKEN	ZIE SCHO	OOL DISTRICT 68			
	45-4068	MCKENZIE SCHOOL DISTRICT 68			
		45-4068-27101	Revenue	2022	\$229,585.54
				2021	\$1,075.13
				2020	\$305.73
				2019	\$176.16
				2018	\$42.06
				2017	\$18.11
				2016	\$11.56
				2015	\$1.24
				2014	\$1.07
				2013	\$2.20
				2012	\$1.43
				2011	\$0.93
				2010	\$0.89
				2009	\$1.84
				2008	\$2.07
				2007	\$2.09
				2006	\$1.01
				2005	\$0.79
				2004	\$0.79
				2002	\$0.01
				2000	\$0.61
				1999	\$0.44
		45-4068-27102	Interest Revenue	2021	\$78.88
				2020	\$59.80
				2019	\$55.62
				2018	\$18.78
				2017	\$11.36
				2016	\$7.33
				2015	\$0.94
				2014	\$0.92
				2013	\$2.14
				2012	\$1.56
				2011	\$1.11
				2010	\$1.17
				2009	\$2.62
				2008	\$3.22
				2007	\$3.46
				2006	\$1.77
				2005	\$1.48
				2004	\$1.57
				2002	\$0.02
				2000	\$1.50
				1999	\$1.10
		45-4068-27103	Refund Interest Revenue	2022	(\$15.22)
				Fund Total:	\$231,472.83



District Total:		\$231,472.83
Totals by Year:	2022	\$229,570.32
	2021	\$1,154.01
	2020	\$365.53
	2019	\$231.78
	2018	\$60.84
	2017	\$29.47
	2016	\$18.89
	2015	\$2.18
	2014	\$1.99
	2013	\$4.34
	2012	\$2.99
	2011	\$2.04
	2010	\$2.06
	2009	\$4.46
	2008	\$5.29
	2007	\$5.55
	2006	\$2.78
	2005	\$2.27
	2004	\$2.36
	2002	\$0.03
	2000	\$2.11
	1999	\$1.54



District	Fund	Account	Description	Year	Period Revenue
MONRO	E SCHO	OL DISTRICT 1J			
	45-4102	MONROE SCHOOL DISTRICT 1J			
		45-4102-27101	Revenue	2022	\$10,874.06
				2021	\$52.36
				2020	\$12.84
				2019	\$7.54
				2018	\$2.20
				2017	\$0.62
				2016	\$0.27
				2015	\$0.02
				2014	\$0.02
				2013	\$0.05
				2012	\$0.02
				2011	\$0.02
				2010	\$0.02
				2009	\$0.04
				2008	\$0.05
				2007	\$0.05
				2006	\$0.02
				2005	\$0.02
				2004	\$0.02
				2000	\$0.01
				1999	\$0.02
		45-4102-27102	Interest Revenue	2021	\$3.85
				2020	\$2.52
				2019	\$2.39
				2018	\$0.97
				2017	\$0.36
				2016	\$0.17
				2015	\$0.02
				2014	\$0.02
				2013	\$0.05
				2012	\$0.02
				2011	\$0.02
				2010	\$0.03
				2009	\$0.05
				2008	\$0.07
				2007	\$0.09
				2006	\$0.04
				2005	\$0.04
				2004	\$0.04
				2000	\$0.04
				1999	\$0.04
		45-4102-27103	Refund Interest Revenue	2022	(\$0.66)
				Fund Total:	\$10,960.44



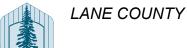
District Total:		\$10,960.44
Totals by Year:	2022	\$10,873.40
	2021	\$56.21
	2020	\$15.36
	2019	\$9.93
	2018	\$3.17
	2017	\$0.98
	2016	\$0.44
	2015	\$0.04
	2014	\$0.04
	2013	\$0.10
	2012	\$0.04
	2011	\$0.04
	2010	\$0.05
	2009	\$0.09
	2008	\$0.12
	2007	\$0.14
	2006	\$0.06
	2005	\$0.06
	2004	\$0.06
	2000	\$0.05
	1999	\$0.06



District	Fund	Account	Description	Year	Period Revenue
OAKRID	GE SCH	OOL DISTRICT 76			_
	45-4076	OAKRIDGE SCHOOL DISTRICT 76			
		45-4076-27101	Revenue	2022	\$230,747.50
				2021	\$1,090.50
				2020	\$268.41
				2019	\$155.25
				2018	\$35.74
				2017	\$15.69
				2016	\$7.02
				2015	\$0.76
				2014	\$0.62
				2013	\$1.30
				2012	\$0.84
				2011	\$0.54
				2010	\$0.51
				2009	\$1.23
				2008	\$1.44
				2007	\$1.34
				2006	\$0.64
				2005	\$0.49
				2004	\$0.51
				2000	\$0.38
				1999	\$0.30
		45-4076-27102	Interest Revenue	2021	\$80.05
				2020	\$52.50
				2019	\$49.01
				2018	\$15.97
				2017	\$9.80
				2016	\$4.46
				2015	\$0.56
				2014	\$0.54
				2013	\$1.25
				2012	\$0.92
				2011	\$0.63
				2010	\$0.65
				2009	\$1.76
				2008	\$2.15
				2007	\$2.19
				2006	\$1.14
				2005	\$0.91
				2004	\$1.02
				2002	\$0.01
				2000	\$0.95
		45-4076-27103	Refund Interest Revenue	1999 2022	\$0.76 (\$13.82)
				Fund Total:	\$232,544.42
				i una rotar.	Ψ202,044.42



Distric	t Total:	\$232,544.42
Totals by Year:	2022	\$230,733.68
	2021	\$1,170.55
	2020	\$320.91
	2019	\$204.26
	2018	\$51.71
	2017	\$25.49
	2016	\$11.48
	2015	\$1.32
	2014	\$1.16
	2013	\$2.55
	2012	\$1.76
	2011	\$1.17
	2010	\$1.16
	2009	\$2.99
	2008	\$3.59
	2007	\$3.53
	2006	\$1.78
	2005	\$1.40
	2004	\$1.53
	2002	\$0.01
	2000	\$1.33
	1999	\$1.06



District	Fund	Account	Description	Year	Period Revenue
PLEASA	ANT HILL	SCHOOL DISTRICT 1			
	45-400°	1 PLEASANT HILL SCHOOL DISTR	ICT 1		
		45-4001-27101	Revenue	2022	\$633,207.87
				2021	\$3,018.70
				2020	\$724.35
				2019	\$403.62
				2018	\$100.60
				2017	\$42.61
				2016	\$18.71
				2015	\$1.99
				2014	\$1.64
				2013	\$3.29
				2012	\$2.09
				2011	\$1.43
				2010	\$1.42
				2009	\$3.10
				2008	\$3.41
				2007	\$3.41
				2006	\$1.73
				2005	\$1.37
				2004	\$1.33
				2002	\$0.01
				2000	\$0.94
				1999	\$0.68
		45-4001-27102	Interest Revenue	2021	\$221.56
				2020	\$141.72
				2019	\$127.37
				2018	\$44.88
				2017	\$26.68
				2016	\$11.87
				2015	\$1.48
				2014	\$1.40
				2013	\$3.18
				2012	\$2.29
				2011	\$1.70
				2010	\$1.85
				2009	\$4.42
				2008	\$5.24
				2007	\$5.61
				2006	\$3.08
				2005	\$2.58
				2004	\$2.64
				2002	\$0.03
				2000	\$2.32
				1999	\$1.72
		45-4001-27103	Refund Interest Revenue	2022	(\$37.37)
				Fund Total:	\$638,120.55



Distric	t Total:	\$638,120.55
Totals by Year:	2022	\$633,170.50
	2021	\$3,240.26
	2020	\$866.07
	2019	\$530.99
	2018	\$145.48
	2017	\$69.29
	2016	\$30.58
	2015	\$3.47
	2014	\$3.04
	2013	\$6.47
	2012	\$4.38
	2011	\$3.13
	2010	\$3.27
	2009	\$7.52
	2008	\$8.65
	2007	\$9.02
	2006	\$4.81
	2005	\$3.95
	2004	\$3.97
	2002	\$0.04
	2000	\$3.26
	1999	\$2.40



District	Fund	Account	Description	Year	Period Revenue
SIUSLA	w scho	OL DISTRICT 97J			
	45-4097	SIUSLAW SCHOOL DISTRICT 97J			
		45-4097-27101	Revenue	2022	\$1,238,587.48
				2021	\$5,975.95
				2020	\$1,451.45
				2019	\$836.80
				2018	\$234.49
				2017	\$102.30
				2016	\$45.19
				2015	\$4.82
				2014	\$4.16
				2013	\$8.55
				2012	\$5.58
				2011	\$3.79
				2010	\$3.81
				2009	\$7.81
				2008	\$7.80
				2007	\$7.58
				2006	\$3.72
				2005	\$2.87
				2004	\$2.91
				2002	\$0.03
				2000	\$2.15
				1999	\$1.63
		45-4097-27102	Interest Revenue	2021	\$438.59
				2020	\$283.95
				2019	\$264.09
				2018	\$104.62
				2017	\$64.06
				2016	\$28.66
				2015	\$3.62
				2014	\$3.57
				2013	\$8.31
				2012	\$6.03
				2011	\$4.50
				2010	\$4.97
				2009	\$11.10
				2008	\$11.87
				2007	\$12.49
				2006	\$6.55
				2005	\$5.39
				2004	\$5.78
				2002	\$0.06
				2000	\$5.29
				1999	\$4.11
		45-4097-27103	Refund Interest Revenue	2022	(\$76.57)
		45-4097-27203	In Lieu Of	2022	\$2,374.90
				Fund Total:	\$1,250,876.81



Distric	t Total:	\$1,250,876.81
Totals by Year:	2022	\$1,240,885.81
	2021	\$6,414.54
	2020	\$1,735.40
	2019	\$1,100.89
	2018	\$339.11
	2017	\$166.36
	2016	\$73.85
	2015	\$8.44
	2014	\$7.73
	2013	\$16.86
	2012	\$11.61
	2011	\$8.29
	2010	\$8.78
	2009	\$18.91
	2008	\$19.67
	2007	\$20.07
	2006	\$10.27
	2005	\$8.26
	2004	\$8.69
	2002	\$0.09
	2000	\$7.44
	1999	\$5.74



# TANGE TO SEE TO

District	Fund	Account	Description	Year	Period Revenue
SOUTH	LANE SO	CHOOL DISTRICT 45J			
	45-404	5 SOUTH LANE SCHOOL DIS	TRICT 45J		
		45-4045-27101	Revenue	2022	\$1,428,203.09
				2021	\$6,862.17
				2020	\$1,681.10
				2019	\$914.33
				2018	\$229.09
				2017	\$99.69
				2016	\$46.00
				2015	\$4.42
				2014	\$3.77
				2013	\$7.97
				2012	\$4.98
				2011	\$3.41
				2010	\$3.35
				2009	\$6.92
				2008	\$7.69
				2007	\$7.66
				2006	\$3.72
				2005	\$2.91
				2004	\$2.89
				2002	\$0.03
				2000	\$2.22
				1999	\$1.14
		45-4045-27102	Interest Revenue	2021	\$503.61
				2020	\$328.85
				2019	\$288.57
				2018	\$102.24
				2017	\$62.42
				2016	\$29.18
				2015	\$3.30
				2014	\$3.23
				2013	\$7.74
				2012	\$5.40
				2011	\$4.09
				2010	\$4.36
				2009	\$9.86
				2008	\$11.83
				2007	\$12.60
				2006	\$6.56
				2005	\$5.46
				2004	\$5.75
				2002	\$0.06
				2000	\$5.49
				1999	\$2.86
		45-4045-27103	Refund Interest Revenue	2022	(\$85.74)
		45-4045-27203	In Lieu Of	2022	\$4,477.43
				Fund Total:	\$1,443,893.70



Distric	t Total:	\$1,443,893.70
Totals by Year:	2022	\$1,432,594.78
	2021	\$7,365.78
	2020	\$2,009.95
	2019	\$1,202.90
	2018	\$331.33
	2017	\$162.11
	2016	\$75.18
	2015	\$7.72
	2014	\$7.00
	2013	\$15.71
	2012	\$10.38
	2011	\$7.50
	2010	\$7.71
	2009	\$16.78
	2008	\$19.52
	2007	\$20.26
	2006	\$10.28
	2005	\$8.37
	2004	\$8.64
	2002	\$0.09
	2000	\$7.71
	1999	\$4.00



District	Fund	Account	Description	Year	Period Revenue
SPRING		CHOOL DISTRICT 19			
	45-401				
		45-4019-27101	Revenue	2022	\$4,774,008.84
				2021	\$22,756.90
				2020	\$5,638.64
				2019	\$3,255.63
				2018	\$768.96
				2017	\$336.00
				2016	\$149.12
				2015	\$15.80
				2014	\$13.37
				2013	\$26.43
				2012	\$17.30
				2011	\$11.69
				2010	\$11.00
				2009	\$22.67
				2008	\$25.53
				2007	\$25.39
				2006	\$12.23
				2005	\$9.47
				2004	\$9.55
				2002	\$0.09
				2000	\$7.01
				1999	\$5.45
		45-4019-27102	Interest Revenue	2021	\$1,670.12
				2020	\$1,103.06
				2019	\$1,027.44
				2018	\$343.12
				2017	\$210.42
				2016	\$94.57
				2015	\$11.81
				2014	\$11.49
				2013	\$25.64
				2012	\$18.80
				2011	\$13.94
				2010	\$14.36
				2009	\$32.30
				2008	\$39.25
				2007	\$41.78
				2006	\$21.56
				2005	\$17.74
				2004	\$18.95
				2002	\$0.21
				2000	\$17.24
		4- 4040 0-400	5.000	1999	\$13.70
		45-4019-27103	Refund Interest Revenue	2022	(\$289.89)
		45-4019-27203	In Lieu Of	2022	\$15,828.54
				Fund Total:	\$4,827,413.22



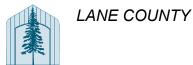
 District
 Fund
 Account
 Description
 Year
 Period Revenue

 District Total:
 \$4,827,413.22

Distric	t Total:	\$4,827,413.22
Totals by Year:	2022	\$4,789,547.49
	2021	\$24,427.02
	2020	\$6,741.70
	2019	\$4,283.07
	2018	\$1,112.08
	2017	\$546.42
	2016	\$243.69
	2015	\$27.61
	2014	\$24.86
	2013	\$52.07
	2012	\$36.10
	2011	\$25.63
	2010	\$25.36
	2009	\$54.97
	2008	\$64.78
	2007	\$67.17
	2006	\$33.79
	2005	\$27.21
	2004	\$28.50
	2002	\$0.30
	2000	\$24.25
	1999	\$19.15



District	Fund	Account	Description		Year	Period Revenue
LANE CO	N YTNUC	IETROPOLITAN WW SER DISTICT				
	81-8101	LC METROPOLITAN WW SERVICE I	DISTRICT			
		81-8101-27101	Revenue		2000	\$0.18
					1999	\$0.55
		81-8101-27102	Interest Revenue		2000	\$0.29
					1999	\$0.89
				Fund	Total:	\$1.91
				District	Total:	\$1.91
				Totals by Year:	2000	\$0.47
					1999	\$1.44



## Fund Revenue Distribution For Period

From 10-01-2022 To 10-31-2022

District	Fund	Account	Description	Year	Period Revenue
LANE CO	N YTNUC	NWWSDIL			
	81-8102	LANE COUNTY METE	RO WASTEWATER IN LIEU OF		
		81-8102-27101	Revenue	2000	\$0.01
				1999	\$0.04
		81-8102-27102	Interest Revenue	2000	\$0.02
				1999	\$0.07
				Fund Total:	\$0.14
				District Total:	\$0.14
				Totals by Year: 2000	\$0.03
				1999	\$0.11



District	Fund	Account	Description	Year	Period Revenue
PORT O	F SIUSL	AW			
	75-0000	PORT OF SIUSLAW			
		75-0000-27101	Revenue	2022	\$46,092.57
				2021	\$222.61
				2020	\$54.29
				2019	\$31.41
				2018	\$7.42
				2017	\$3.23
				2016	\$1.43
				2015	\$0.15
				2014	\$0.13
				2013	\$0.27
				2012	\$0.16
				2011	\$0.11
				2010	\$0.11
				2009	\$0.23
				2008	\$0.26
				2007	\$0.25
				2006	\$0.13
				2005	\$0.09
				2004	\$0.09
				2000	\$0.06
				1999	\$0.05
		75-0000-27102	Interest Revenue	2021	\$10.50
				2020	\$6.96
				2019	\$6.58
				2018	\$2.34
				2017	\$1.46
				2016	\$0.59
				2015	\$0.07
				2014	\$0.06
				2013	\$0.16
				2012	\$0.13
				2011	\$0.08
				2010	\$0.09
				2009	\$0.20
				2008	\$0.26
				2007	\$0.28
				2006	\$0.15
				2005	\$0.12
				2004	\$0.12
				2000	\$0.11
				1999	\$0.08
		75-0000-27103	Refund Interest Revenue	2022	(\$2.81)
		75-0000-27203	In Lieu Of	2022	\$74.80
				Fund Total:	\$46,517.38



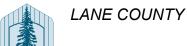
Distric	t Total:	\$46,517.38
Totals by Year:	2022	\$46,164.56
	2021	\$233.11
	2020	\$61.25
	2019	\$37.99
	2018	\$9.76
	2017	\$4.69
	2016	\$2.02
	2015	\$0.22
	2014	\$0.19
	2013	\$0.43
	2012	\$0.29
	2011	\$0.19
	2010	\$0.20
	2009	\$0.43
	2008	\$0.52
	2007	\$0.53
	2006	\$0.28
	2005	\$0.21
	2004	\$0.21
	2000	\$0.17
	1999	\$0.13



District	Fund	Account	Description	Year	Period Revenue
WESTE	RN LANE	AMBULANCE DISTRICT			
	65-0000	WESTERN LANE AMBULANCE DIS	TRICT		
		65-0000-27101	Revenue	2022	\$223,153.13
				2021	\$1,075.68
				2020	\$262.21
				2019	\$151.48
				2018	\$35.74
				2017	\$15.49
				2016	\$6.89
				2015	\$0.75
				2014	\$0.65
				2013	\$1.33
				2012	\$0.85
				2011	\$0.41
				2010	\$0.40
				2009	\$0.81
				2008	\$0.92
				2007	\$0.68
				2006	\$0.33
				2005	\$0.25
				2004	\$0.19
				2000	\$0.13
				1999	\$0.10
		65-0000-27102	Interest Revenue	2021	\$50.70
				2020	\$33.76
				2019	\$31.64
				2018	\$11.29
				2017	\$7.03
				2016	\$2.80
				2015	\$0.36
				2014	\$0.35
				2013	\$0.82
				2012	\$0.58
				2011	\$0.33
				2010	\$0.34
				2009	\$0.76
				2008	\$0.81
				2007	\$0.71
				2006	\$0.37
				2005	\$0.30
				2004	\$0.24
				2000	\$0.22
				1999	\$0.16
		65-0000-27103	Refund Interest Revenue	2022	(\$13.59)
		65-0000-27203	In Lieu Of	2022	\$402.49
				Fund Total:	\$225,240.89



Distric	t Total:	\$225,240.89
Totals by Year:	2022	\$223,542.03
	2021	\$1,126.38
	2020	\$295.97
	2019	\$183.12
	2018	\$47.03
	2017	\$22.52
	2016	\$9.69
	2015	\$1.11
	2014	\$1.00
	2013	\$2.15
	2012	\$1.43
	2011	\$0.74
	2010	\$0.74
	2009	\$1.57
	2008	\$1.73
	2007	\$1.39
	2006	\$0.70
	2005	\$0.55
	2004	\$0.43
	2000	\$0.35
	1999	\$0.26



District	Fund	Account	Description		Year	Period Revenue
DEARBO	ORN ISLA	AND WATER CONTROL DISTRICT				
	68-9010	DEARBORN ISLAND WATER CONTR	OL DISTRICT			
		68-9010-27101	Revenue		2020	\$0.77
					2019	\$0.45
					2018	\$0.09
					2017	\$0.04
					2016	\$0.03
		68-9010-27102	Interest Revenue		2020	\$0.10
					2019	\$0.07
					2018	\$0.03
					2017	\$0.01
					2016	\$0.01
		68-9010-27103	Refund Interest Revenue		2022	(\$0.03)
				Fund	Total:	\$1.57
				District	Total:	\$1.57
			Totals b	y Year:	2022	(\$0.03)
					2020	\$0.87
					2019	\$0.52
					2018	\$0.12
					2017	\$0.05
					2016	\$0.04



OREGON	~		110111 10 01 2022 10 10 01 2022			
District	Fund	Account	Description		Year	Period Revenue
DEXTER	SANITA	RY DISTRICT				
	74-0000	DEXTER SANITARY DISTRICT				
		74-0000-27101	Revenue		2022	\$1,892.83
					2021	\$8.81
					2020	\$2.08
					2019	\$1.28
					2018	\$0.27
					2014	\$0.01
					2013	\$0.01
					2007	\$0.02
					2006	\$0.01
		74-0000-27102	Interest Revenue		2021	\$0.42
					2020	\$0.25
					2019	\$0.24
					2018	\$0.08
					2007	\$0.02
					2006	\$0.01
		74-0000-27103	Refund Interest Revenue		2022	(\$0.10)
				Fund	l Total:	\$1,906.24
				Distric	t Total:	\$1,906.24
				Totals by Year:	2022	\$1,892.73
					2021	\$9.23
					2020	\$2.33
					2019	\$1.52
					2018	\$0.35
					2014	\$0.01
					2013	\$0.01
					2007	\$0.04
				1		Ţ0.0 .

\$0.02

2006



District	Fund	Account	Description		Year	Period Revenue
FERTILE DISTRICT IMPROVEMENT						
	68-6830	FERTILE DISTRICT IMPROVEMENT				
		68-6830-27101	Revenue		2021	\$1.01
					2020	\$0.25
					2019	\$0.14
					2018	\$0.04
					2017	\$0.01
		68-6830-27102	Interest Revenue		2021	\$0.02
				Fund	l Total:	\$1.47
				Distric	t Total:	\$1.47
				Totals by Year:	2021	\$1.03
					2020	\$0.25
					2019	\$0.14
					2018	\$0.04
					2017	\$0.01



District	Fund	Account	Description	Year	Period Revenue
M S PAF		JUNITY RELATIONS PROGRAM			
	57-0000	M S PARK COMMUNITY RELATION	IS FEE		
		57-0000-27101	Revenue	2022	\$6,079.85
				2021	\$30.23
				2020	\$7.46
				2019	\$4.39
				2018	\$1.09
				2017	\$0.47
				2016	\$0.21
				2015	\$0.02
				2014	\$0.02
				2013	\$0.05
				2012	\$0.02
				2011	\$0.02
				2010	\$0.02
				2009	\$0.04
				2008	\$0.07
				2007	\$0.06
				2006	\$0.03
				2005	\$0.03
				2004	\$0.03
				2000	\$0.03
				1999	\$0.01
		57-0000-27102	Interest Revenue	2021	\$1.44
				2020	\$0.95
				2019	\$0.90
				2018	\$0.35
				2017	\$0.21
				2016	\$0.09
				2015	\$0.01
				2014	\$0.01
				2013	\$0.03
				2012	\$0.01
				2011	\$0.02
				2010	\$0.02
				2009	\$0.04
				2008	\$0.07
				2007	\$0.06
				2007	\$0.04
				2005	\$0.04
				2003	\$0.04
				2004	\$0.04 \$0.04
				1999	\$0.04 \$0.02
		57-0000-27103	Refund Interest Revenue	2022	(\$0.39)
					\$6,128.14
				Fund Total:	Φ0,1∠0.14



Distric	t Total:	\$6,128.14
Totals by Year: 2022		\$6,079.46
	2021	\$31.67
	2020	\$8.41
	2019	\$5.29
	2018	\$1.44
	2017	\$0.68
	2016	\$0.30
	2015	\$0.03
	2014	\$0.03
	2013	\$0.08
	2012	\$0.03
	2011	\$0.04
	2010	\$0.04
	2009	\$0.08
	2008	\$0.14
	2007	\$0.12
	2006	\$0.07
	2005	\$0.06
	2004	\$0.07
	2000	\$0.07
	1999	\$0.03





Run: 11/4/2022 12:55:20 PM

### Fund Revenue Distribution For Period

From 10-01-2022 To 10-31-2022

District	Fund	Account	Description	Year	Period Revenue			
UPPER	UPPER WILLAMETTE SOIL & WATER							
	68-6885	UPPER WILLAMETTE SOIL & WATER	₹					
		68-6885-27101	Revenue	2022	\$306,689.81			
				2021	\$1,473.86			
		68-6885-27102	Interest Revenue	2021	\$69.50			
		68-6885-27103	Refund Interest Revenue	2022	(\$7.14)			
		68-6885-27203	In Lieu Of	2022	\$501.14			
				Fund Total:	\$308,727.17			
			Di	strict Total:	\$308,727.17			
			Totals by Ye	ear: 2022	\$307,183.81			
				2021	\$1,543.36			



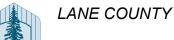
District	Fund	Account	Description	Year	Period Revenue
COBUR	G URBAN	RENEWAL DISTRICT			
	50-5006	COBURG URBAN RENEWAL AGENC	CY		
		50-5006-27101	Revenue	2022	\$54,367.86
				2021	\$239.05
				2020	\$64.31
				2019	\$37.77
				2018	\$9.19
				2017	\$3.86
				2016	\$1.69
				2015	\$0.13
				2014	\$0.14
				2013	\$0.20
				2012	\$0.21
				2011	\$0.17
				2010	\$0.16
				2009	\$0.34
				2008	\$0.41
				2007	\$0.40
				2006	\$0.19
				2005	\$0.17
				2004	\$0.16
		50-5006-27102	Interest Revenue	2021	\$11.27
				2020	\$8.30
				2019	\$7.90
				2018	\$2.90
				2017	\$1.75
				2016	\$0.69
				2015	\$0.06
				2014	\$0.07
				2013	\$0.12
				2012	\$0.15
				2011	\$0.11
				2010	\$0.12
				2009	\$0.31
				2008	\$0.39
				2007	\$0.42
				2006	\$0.21
				2005	\$0.20
				2004	\$0.20
		50-5006-27103	Refund Interest Revenue	2022	(\$3.22)
				Fund Total:	\$54,758.36



Distric	t Total:	\$54,758.36
Totals by Year: 2022		\$54,364.64
	2021	\$250.32
	2020	\$72.61
	2019	\$45.67
	2018	\$12.09
	2017	\$5.61
	2016	\$2.38
	2015	\$0.19
	2014	\$0.21
	2013	\$0.32
	2012	\$0.36
	2011	\$0.28
	2010	\$0.28
	2009	\$0.65
	2008	\$0.80
	2007	\$0.82
	2006	\$0.40
	2005	\$0.37
	2004	\$0.36

# LANE COUNTY

District	Fund	Account	Description		Year	Period Revenue
COTTAG	E GROV	E URBAN RENEWAL				
	50-5011	COTTAGE GROVE URBAN RENEWA	L			
		50-5011-27101	Revenue		2000	\$0.20
					1999	\$0.12
		50-5011-27102	Interest Revenue	:	2000	\$0.32
					1999	\$0.20
				Fund	Total:	\$0.84
				District '	Total:	\$0.84
				Totals by Year:	2000	\$0.52
					1999	\$0.32



District Fu	nd Account	Description	Year	Period Revenue
CRESWELL	URBAN RENEWAL DISTRIC	T		
50-	-5160 CRESWELL URBAN	RENEWAL		
	50-5160-27101	Revenue	2022	\$10,211.59
			2021	\$20.32
			2020	\$2.95
	50-5160-27102	Interest Revenue	2021	\$0.93
			2020	\$0.36
	50-5160-27103	Refund Interest Revenue	2022	(\$0.15)
	50-5160-27203	In Lieu Of	2022	\$45.30
			Fund Total:	\$10,281.30
			District Total:	\$10,281.30
			Totals by Year: 2022	\$10,256.74
			2021	\$21.25
			2020	\$3.31



District	Fund	Account	Description	Year	Period Revenue
EUGENI	E URBAN	RENEWAL DOWNTOWN			
	50-5031	EUGENE URBAN RENEWAL DOW	NTOWN		
		50-5031-27101	Revenue	2022	\$348,353.64
				2021	\$1,644.35
				2020	\$411.90
				2019	\$235.44
				2018	\$59.09
				2017	\$23.05
				2016	\$10.55
				2015	\$1.11
				2014	\$0.93
				2013	\$1.91
				2012	\$1.23
				2011	\$0.87
				2010	\$0.83
				2009	\$1.68
				2008	\$2.02
				2007	\$2.15
				2006	\$1.03
				2005	\$0.84
				2004	\$1.10
				2002	\$0.01
				2000	\$0.77
				1999	\$0.55
		50-5031-27102	Interest Revenue	2021	\$77.56
				2020	\$53.04
				2019	\$49.16
				2018	\$18.67
				2017	\$10.47
				2016	\$4.30
				2015	\$0.54
				2014	\$0.51
				2013	\$1.19
				2012	\$0.84
				2011	\$0.66
				2010	\$0.69
				2009	\$1.51
				2008	\$2.04
				2007	\$2.27
				2006	\$1.17
				2005	\$1.01
				2004	\$1.41
				2002	\$0.02
				2000	\$1.22
				1999	\$0.89
		50-5031-27103	Refund Interest Revenue	2022	(\$21.01)
		50-5031-27203	In Lieu Of	2022	\$409.09
				Fund Total:	\$351,372.30



Distric	t Total:	\$351,372.30
Totals by Year:	2022	\$348,741.72
	2021	\$1,721.91
	2020	\$464.94
	2019	\$284.60
	2018	\$77.76
	2017	\$33.52
	2016	\$14.85
	2015	\$1.65
	2014	\$1.44
	2013	\$3.10
	2012	\$2.07
	2011	\$1.53
	2010	\$1.52
	2009	\$3.19
	2008	\$4.06
	2007	\$4.42
	2006	\$2.20
	2005	\$1.85
	2004	\$2.51
	2002	\$0.03
	2000	\$1.99
	1999	\$1.44



District	Fund	Account	Description	Year	Period Revenue
EUGEN	E URBAN	RENEWAL RIVERFRONT			
	50-5033	EUGENE URBAN RENEWAL RIVER	FRONT		
		50-5033-27101	Revenue	2022	\$427,462.95
				2021	\$1,955.62
				2020	\$489.56
				2019	\$255.46
				2018	\$54.77
				2017	\$23.58
				2016	\$9.83
				2015	\$0.83
				2014	\$0.61
				2013	\$1.25
				2012	\$0.61
				2011	\$0.39
				2010	\$0.36
				2009	\$0.72
				2008	\$0.74
				2007	\$0.71
				2006	\$0.34
				2005	\$0.26
				2004	\$0.28
				2000	\$0.25
				1999	\$0.16
		50-5033-27102	Interest Revenue	2021	\$92.20
				2020	\$63.05
				2019	\$53.33
				2018	\$17.35
				2017	\$10.71
				2016	\$4.00
				2015	\$0.40
				2014	\$0.34
				2013	\$0.78
				2012	\$0.43
				2011	\$0.31
				2010	\$0.30
				2009	\$0.65
				2008	\$0.72
				2007	\$0.75
				2006	\$0.39
				2005	\$0.31
				2004	\$0.35
				2000	\$0.39
				1999	\$0.26
		50-5033-27103	Refund Interest Revenue	2022	(\$23.95)
		50-5033-27203	In Lieu Of	2022	\$490.24
				Fund Total:	\$430,972.59



District Total:		\$430,972.59
Totals by Year:	2022	\$427,929.24
	2021	\$2,047.82
	2020	\$552.61
	2019	\$308.79
	2018	\$72.12
	2017	\$34.29
	2016	\$13.83
	2015	\$1.23
	2014	\$0.95
	2013	\$2.03
	2012	\$1.04
	2011	\$0.70
	2010	\$0.66
	2009	\$1.37
	2008	\$1.46
	2007	\$1.46
	2006	\$0.73
	2005	\$0.57
	2004	\$0.63
	2000	\$0.64
	1999	\$0.42



Run: 11/4/2022 12:55:20 PM

### LANE COUNTY

District	Fund	Account	Description	Year	Period Revenue
SPRING		CONOMIC DEVELOPMENT AGEN			
	50-5056				
		50-5056-27101	Revenue	2022	\$201,975.62
				2021	\$547.34
				2020	\$134.45
				2019	\$74.58
				2018	\$17.82
				2017	\$5.52
				2016	\$1.88
				2015	\$0.18
				2014	\$0.20
				2013	\$0.27
				2012	\$0.10
				2011	\$0.07
				2010	\$0.07
				2009	\$0.20
		50 5050 07400		2008	\$0.15
		50-5056-27102	Interest Revenue	2021	\$25.83
				2020	\$17.34
				2019	\$15.56
				2018 2017	\$5.62
				2017	\$2.51 \$0.76
					\$0.78
				2015 2014	\$0.08 \$0.11
				2014	\$0.16
				2013	\$0.10
				2012	\$0.07
				2010	\$0.03
				2009	\$0.18
				2009	\$0.09
		50-5056-27103	Refund Interest Revenue	2022	(\$6.68)
		50-5056-27203	In Lieu Of	2022	\$483.39
				Fund Total:	\$203,303.59
	50-5057	GLENWOOD URBAN RENEWA	<b>AL</b>	i and i otali	Ψ200,000.00
		50-5057-27101	Revenue	2022	\$182,609.51
				2021	\$755.46
				2020	\$170.26
				2019	\$95.15
				2018	\$23.91
				2017	\$9.40
				2016	\$4.39
				2015	\$0.45
				2014	\$0.38
				2013	\$0.73
				2012	\$0.47
				2011	\$0.12
				2010	\$0.11
				2009	\$0.27
				2008	\$0.38
				2007	\$0.39
				2000	\$0.12
				2006 2005	\$0.12





#### Fund Revenue Distribution For Period

From 10-01-2022 To 10-31-2022

District Fund	Account	Description	Year	Period Revenue
	50-5057-27102	Interest Revenue	2021	\$35.63
			2020	\$21.90
			2019	\$19.86
			2018	\$7.54
			2017	\$4.30
			2016	\$1.78
			2015	\$0.22
			2014	\$0.21
			2013	\$0.46
			2012	\$0.34
			2011	\$0.09
			2010	\$0.10
			2009	\$0.26
			2008	\$0.39
			2007	\$0.42
			2006	\$0.14
			2005	\$0.05
	50-5057-27103	Refund Interest Revenue	2022	(\$9.00)
	50-5057-27203	In Lieu Of	2022	\$5,673.43
			Fund Total:	\$189,429.66
			District Total:	\$392,733.25
			Totals by Year: 2022	\$390,726.27
			2021	\$1,364.26
			2020	\$343.95
			2019	\$205.15
			2018	\$54.89
			2017	\$21.73
			2016	\$8.81
			2015	\$0.93
			2014	\$0.90
			2013	\$1.62
			2012	\$0.98
			2012	\$0.33
			2010	\$0.35
	2	2009	\$0.91	
		2008	\$1.01	
			2007	\$0.81
			2006	\$0.26
			2005	\$0.09



District	Fund	Account	Description	Year	Period Revenue
URBAN	RENEW	AL AGENCY OF CITY OF FLORENCE			
	50-504	3 FLORENCE URBAN RENEWAL			
		50-5043-27101	Revenue	2022	\$94,938.34
				2021	\$386.60
				2020	\$90.19
				2019	\$51.51
				2018	\$12.05
				2017	\$4.63
				2016	\$1.77
				2015	\$0.17
				2014	\$0.15
				2013	\$0.28
				2012	\$0.14
				2011	\$0.12
				2010	\$0.11
				2009	\$0.23
				2008	\$0.19
				2007	\$0.11
		50-5043-27102	Interest Revenue	2021	\$18.21
				2020	\$11.62
				2019	\$10.78
				2018	\$3.82
				2017	\$2.11
				2016	\$0.72
				2015	\$0.08
				2014	\$0.07
				2013	\$0.18
				2012	\$0.12
				2011	\$0.09
				2010	\$0.10
				2009	\$0.20
				2008	\$0.16
				2007	\$0.11
		50-5043-27103	Refund Interest Revenue	2022	(\$4.65)
		50-5043-27203	In Lieu Of	2022	\$307.41
				Fund Total:	\$95,837.72



District Fund **Period Revenue** Account Description Year \$95,837.72 **District Total:** 2022 \$95,241.10 Totals by Year: 2021 \$404.81 2020 \$101.81 2019 \$62.29 2018 \$15.87 2017 \$6.74 2016 \$2.49 2015 \$0.25 2014 \$0.22 2013 \$0.46 2012 \$0.26 2011 \$0.21

2010

2009

2008

2007

\$0.21

\$0.43

\$0.35

\$0.22



District	Fund	Account	Description	Year	Period Revenue
VENETA	URBAN	RENEWAL AGENCY			
	50-5061	VENETA URBAN RENEWAL AGENC	Υ		
		50-5061-27101	Revenue	2022	\$117,883.88
				2021	\$561.15
				2020	\$127.24
				2019	\$72.93
				2018	\$16.84
				2017	\$7.11
				2016	\$3.21
				2015	\$0.37
				2014	\$0.34
				2013	\$0.68
				2012	\$0.43
				2011	\$0.29
				2010	\$0.28
				2009	\$0.61
				2008	\$0.66
				2007	\$0.62
				2006	\$0.29
				2005	\$0.23
				2004	\$0.23
				2000	\$0.15
				1999	\$0.11
		50-5061-27102	Interest Revenue	2021	\$26.46
				2020	\$16.38
				2019	\$15.21
				2018	\$5.31
				2017	\$3.22
				2016	\$1.32
				2015	\$0.18
				2014	\$0.19
				2013	\$0.43
				2012	\$0.32
				2011	\$0.23
				2010	\$0.24
				2009	\$0.56
				2008	\$0.63
				2007	\$0.64
				2006	\$0.33
				2005	\$0.28
				2004	\$0.29
				2000	\$0.24
				1999	\$0.18
		50-5061-27103	Refund Interest Revenue	2022	(\$6.72)
		50-5061-27203	In Lieu Of	2022	\$1,137.18
				Fund Total:	\$119,880.75



District Total:		\$119,880.75
Totals by Year:	2022	\$119,014.34
	2021	\$587.61
	2020	\$143.62
	2019	\$88.14
	2018	\$22.15
	2017	\$10.33
	2016	\$4.53
	2015	\$0.55
	2014	\$0.53
	2013	\$1.11
	2012	\$0.75
	2011	\$0.52
	2010	\$0.52
	2009	\$1.17
	2008	\$1.29
	2007	\$1.26
	2006	\$0.62
	2005	\$0.51
	2004	\$0.52
	2000	\$0.39
	1999	\$0.29



District	Fund	Account	Description	Year	Period Revenue
CRESW	ELL WAT	ER CONTROL DISTRICT			
	67-6707	CRESWELL WATER CONTROL DIST	RICT		
		67-6707-27101	Revenue	2022	\$679.76
				2021	\$3.38
				2020	\$0.58
				2019	\$0.32
				2018	\$0.01
				2017	\$0.01
		67-6707-27102	Interest Revenue	2021	\$0.19
				2020	\$0.03
				2019	\$0.04
		67-6707-27103	Refund Interest Revenue	2022	(\$0.01)
			F	und Total:	\$684.31
			Dis	trict Total:	\$684.31
			Totals by Yea	ar: 2022	\$679.75
				2021	\$3.57
				2020	\$0.61
				2019	\$0.36
				2018	\$0.01
				2017	\$0.01



District	Fund	Account	Description	Year	Period Revenue
JUNCTI	ON CITY	WATER CONTROL-S	SPECIAL		
	68-6836	JUNCTION CITY	WATER CONTROL - SPECIAL DISTRICT		
		68-6836-27101	Revenue	2022	\$5,134.64
				2021	\$22.68
				2020	\$5.73
				2019	\$3.43
				2018	\$0.87
				2017	\$0.37
				2016	\$0.17
				2015	\$0.02
				2014	\$0.01
				2013	\$0.02
				2012	\$0.01
				2011	\$0.01
				2010	\$0.01
				2009	\$0.02
				2008	\$0.02
				2007	\$0.03
				2006	\$0.01
				2005	\$0.01
				2004	\$0.02
				2000	\$0.01
				1999	\$0.01
		68-6836-27102	Interest Revenue	2021	\$1.07
				2020	\$0.76
				2019	\$0.73
				2018	\$0.28
			2017	\$0.18	
			2016	\$0.08	
				2015	\$0.01
				2014	\$0.01
				2013	\$0.02
				2011	\$0.01
				2010	\$0.01
				2009	\$0.02
				2008	\$0.02
				2007	\$0.03
				2006	\$0.02
				2005	\$0.01
				2004	\$0.02
				2000	\$0.02
				1999	\$0.02
		68-6836-27103	Refund Interest Revenue	2022	(\$0.30)
				Fund Total:	\$5,171.12



District Fund Account Description Year **Period Revenue District Total:** \$5,171.12 2022 Totals by Year: \$5,134.34 2021 \$23.75 2020 \$6.49 2019 \$4.16 2018 \$1.15 2017 \$0.55 2016 \$0.25 2015 \$0.03 2014 \$0.02 2013 \$0.04 2012 \$0.01 2011 \$0.02 2010 \$0.02 2009 \$0.04 2008 \$0.04

2007

2006

2005

2004

2000

1999

\$0.06

\$0.03

\$0.02

\$0.04

\$0.03

\$0.03



District	Fund	Account	Description		Year	Period Revenue
RIVER R	OAD WA	TER CONTROL SUBDISTRIC	CT 1			
	68-6845	RIVER ROAD WATER CO	NTROL SUBDISTRICT 1			
		68-6845-27101	Revenue		2022	\$1,892.06
					2021	\$9.20
					2020	\$2.24
					2019	\$1.28
					2018	\$0.30
					2017	\$0.13
					2016	\$0.06
					2015	\$0.01
					2013	\$0.01
		68-6845-27102	Interest Revenue		2021	\$0.43
					2020	\$0.26
					2019	\$0.24
					2018	\$0.10
					2017	\$0.04
					2016	\$0.02
					2007	\$0.01
					2006	\$0.01
		60 6045 27102	Refund Interest Revenue		2004	\$0.01 (\$0.41)
		68-6845-27103	Refund Interest Revenue		2022	(\$0.11)
				Fund	d Total:	\$1,906.30
				Distric	t Total:	\$1,906.30
				Totals by Year:	2022	\$1,891.95
					2021	\$9.63
					2020	\$2.50
					2019	\$1.52
					2018	\$0.40
					2017	\$0.17
					2016	\$0.08
					2015	\$0.01
					2013	\$0.01
					2007	\$0.01
					2006	\$0.01

\$0.01

2004



District Fun	d Account	Description	Year	Period Revenue
BLUE RIVER	WATER DISTRICT			
67-6	705 BLUE RIVER WATER DISTR	RICT		
	67-6705-27101	Revenue	2022	\$2,553.12
			2021	\$10.64
			2020	\$3.66
			2019	\$2.15
			2018	\$0.52
			2017	\$0.20
			2016	\$0.10
			2015	\$0.01
			2014	\$0.01
			2013	\$0.02
			2012	\$0.01
			2011	\$0.01
			2010	\$0.01
			2009	\$0.02
			2008	\$0.02
			2007	\$0.02
			2006	\$0.01
			2005	\$0.01
			2004	\$0.01
	67-6705-27102	Interest Revenue	2021	\$0.50
			2020	\$0.47
			2019	\$0.46
			2018	\$0.15
			2017	\$0.09
			2016	\$0.03
			2013	\$0.01
			2011	\$0.01
			2010	\$0.01
			2009	\$0.02
			2008	\$0.01
			2007	\$0.02
			2006	\$0.01
			2005	\$0.01
			2004	\$0.01
			2000	\$0.01
			1999	\$0.01
	67-6705-27103	Refund Interest Revenue	2022	(\$0.18)
			Fund Total:	\$2,572.20



Distric	t Total:	\$2,572.20
Totals by Year:	2022	\$2,552.94
	2021	\$11.14
	2020	\$4.13
	2019	\$2.61
	2018	\$0.67
	2017	\$0.29
	2016	\$0.13
	2015	\$0.01
	2014	\$0.01
	2013	\$0.03
	2012	\$0.01
	2011	\$0.02
	2010	\$0.02
	2009	\$0.04
	2008	\$0.03
	2007	\$0.04
	2006	\$0.02
	2005	\$0.02
	2004	\$0.02
	2000	\$0.01
	1999	\$0.01



District	Fund	Account	Description	Year	Period Revenue
GLENW	OOD WA	TER DISTRICT			
	67-6710	GLENWOOD WATER DISTRICT			
		67-6710-27101	Revenue	2022	\$22,821.38
				2021	\$114.03
				2020	\$28.97
				2019	\$17.31
				2018	\$4.28
				2017	\$1.93
				2016	\$0.87
				2015	\$0.08
				2014	\$0.07
				2013	\$0.18
				2012	\$0.11
				2011	\$0.07
				2010	\$0.08
				2009	\$0.16
				2008	\$0.20
				2007	\$0.22
				2006	\$0.12
				2005	\$0.09
				2004	\$0.09
				2000 1999	\$0.06 \$0.07
		67-6710-27102	Interest Revenue	2021	\$5.38
		07-07 10-27 102	mierest Nevende	2020	\$3.70
				2019	\$3.61
				2018	\$1.32
				2017	\$0.88
				2016	\$0.35
				2015	\$0.04
				2014	\$0.04
				2013	\$0.11
				2012	\$0.08
				2011	\$0.06
				2010	\$0.07
				2009	\$0.16
				2008	\$0.21
				2007	\$0.23
				2006	\$0.13
				2005	\$0.11
				2004	\$0.12
				2000	\$0.10
				1999	\$0.12
		67-6710-27103	Refund Interest Revenue	2022	(\$1.50)
				Fund Total:	\$23,005.69



District Total:		\$23,005.69
Totals by Year:	2022	\$22,819.88
	2021	\$119.41
	2020	\$32.67
	2019	\$20.92
	2018	\$5.60
	2017	\$2.81
	2016	\$1.22
	2015	\$0.12
	2014	\$0.11
	2013	\$0.29
	2012	\$0.19
	2011	\$0.13
	2010	\$0.15
	2009	\$0.32
	2008	\$0.41
	2007	\$0.45
	2006	\$0.25
	2005	\$0.20
	2004	\$0.21
	2000	\$0.16
	1999	\$0.19



District	Fund	Account	Description		Year	Period Revenue
HECETA	WATER					
	67-6715					
		67-6715-27101	Revenue		2015	\$0.04
					2014	\$0.03
					2013	\$0.08
					2012	\$0.05
					2011	\$0.04
					2010	\$0.04
					2009	\$0.09
					2008	\$0.09
					2007	\$0.10
					2006	\$0.04
					2005	\$0.04
					2004	\$0.04
					2000	\$0.04
		67 6715 97109	Interest Devenue		1999	\$0.03
		67-6715-27102	Interest Revenue		2015 2014	\$0.02 \$0.02
					2014	\$0.02 \$0.05
					2013	\$0.03
					2012	\$0.03
					2010	\$0.03
					2009	\$0.09
					2008	\$0.09
					2007	\$0.11
					2006	\$0.05
					2005	\$0.05
					2004	\$0.05
					2000	\$0.06
					1999	\$0.05
				Func	d Total:	\$1.48
				Distric	t Total:	\$1.48
				Totals by Year:	2015	\$0.06
					2014	\$0.05
					2013	\$0.13
					2012	\$0.08
					2011	\$0.07
					2010	\$0.07
					2009	\$0.18
					2008	\$0.18
					2007	\$0.21
					2007	\$0.09
					2005	\$0.09
					2003	\$0.09
					2000	\$0.10
					1999	\$0.08



District	Fund	Account	Description	Year	Period Revenue
JUNCTI	ON CITY	WATER CONTROL DISTRICT			
	68-683	JUNCTION CITY WATER CON	ITROL DISTRICT		
		68-6835-27101	Revenue	2022	\$41,290.07
				2021	\$193.54
				2020	\$47.23
				2019	\$27.81
				2018	\$6.38
				2017	\$2.76
				2016	\$1.15
				2015	\$0.13
				2014	\$0.10
				2013	\$0.19
				2012	\$0.11
				2011	\$0.08
				2010	\$0.08
				2009	\$0.18
				2008	\$0.19
				2007	\$0.21
				2006	\$0.10
				2005	\$0.07
				2004	\$0.08
				2000	\$0.08
				1999	\$0.05
		68-6835-27102	Interest Revenue	2021	\$9.14
				2020	\$6.05
				2019	\$5.80
				2018	\$2.01
				2017	\$1.26
				2016	\$0.48
				2015	\$0.05
				2014	\$0.05
				2013	\$0.12
				2012	\$0.08
				2011	\$0.06
				2010	\$0.07
				2009	\$0.16
				2008	\$0.21
				2007	\$0.22
				2006	\$0.12
				2005	\$0.09
				2004	\$0.11
				2000	\$0.11
				1999	\$0.09
		68-6835-27103	Refund Interest Revenue	2022	(\$2.44)
				Fund Total:	\$41,594.43



District Total:		\$41,594.43
Totals by Year:	2022	\$41,287.63
	2021	\$202.68
	2020	\$53.28
	2019	\$33.61
	2018	\$8.39
	2017	\$4.02
	2016	\$1.63
	2015	\$0.18
	2014	\$0.15
	2013	\$0.31
	2012	\$0.19
	2011	\$0.14
	2010	\$0.15
	2009	\$0.34
	2008	\$0.40
	2007	\$0.43
	2006	\$0.22
	2005	\$0.16
	2004	\$0.19
	2000	\$0.19
	1999	\$0.14





District		Account	Description		Year	Period Revenue
		ER DISTRICT	· · · <b>p</b> · · · · · ·			
WARCO						
	67-6725		Barrage		0000	04.044.00
		67-6725-27101	Revenue		2022	\$1,811.30
					2021 2020	\$8.58
					2020	\$2.08 \$1.19
					2019	
					2016	\$0.28 \$0.12
					2017	\$0.04
					2013	\$0.04
		67-6725-27102	Interest Revenue		2013	\$0.40
		07-0725-27102	interest Nevertue		2021	\$0.25
					2019	\$0.23
					2018	\$0.09
					2017	\$0.04
					2016	\$0.01
		67-6725-27103	Refund Interest Revenue		2022	(\$0.09)
				Fund	l Total:	\$1,824.53
				District	t Total:	\$1,824.53
				Totals by Year:	2022	\$1,811.21
					2021	\$8.98
					2020	\$2.33
					2019	\$1.42
					2018	\$0.37
					2017	\$0.16
					2016	\$0.05
					2010	Ψ0.03

\$0.01

2013





District	Fund	Account	Description		Year	Period Revenue		
MCKENZIE PALISADES WATER SUPPLY CORP								
	67-6727 MCKENZIE PALISADES WATER SUPPLY CORP							
		67-6727-27101	Revenue		2022	\$874.42		
					2021	\$4.31		
					2020	\$1.05		
					2019	\$0.60		
					2018	\$0.13		
					2017	\$0.06		
					2016	\$0.03		
		67-6727-27102	Interest Revenue		2021	\$0.19		
					2020	\$0.13		
					2019	\$0.09		
					2018	\$0.05		
					2017	\$0.02		
					2016	\$0.01		
		67-6727-27103	Refund Interest Revenue		2022	(\$0.05)		
				Fund	Total:	\$881.04		
				District	Total:	\$881.04		
				Totals by Year:	2022	\$874.37		
					2021	\$4.50		
					2020	\$1.18		
					2019	\$0.69		
					2018	\$0.18		
					2017	\$0.08		
					2016	\$0.04		



District	Fund	Account	Description	Year	Period Revenue
RAINBO	W WATE	R & FIRE DISTRICT			
	67-6735	RAINBOW WATER & FIRE DISTRICT			
		67-6735-27101	Revenue	2022	\$210,888.28
				2021	\$1,023.79
				2020	\$251.96
				2019	\$145.86
				2018	\$34.07
				2017	\$15.07
				2016	\$6.80
				2015	\$0.76
				2014	\$0.60
				2013	\$1.27
				2012	\$0.82
				2011	\$0.56
				2010	\$0.51
				2009	\$1.04
				2008	\$1.20
				2007	\$1.20
				2006	\$0.51
				2005	\$0.41
				2004	\$0.42
				2000	\$0.32
				1999	\$0.25
		67-6735-27102	Interest Revenue	2021	\$48.27
				2020	\$32.46
				2019	\$30.46
				2018	\$10.77
				2017	\$6.85
				2016	\$2.78
				2015	\$0.36
				2014	\$0.34
				2013	\$0.79
				2012	\$0.57
				2011	\$0.41
				2010	\$0.42
				2009	\$0.93
				2008	\$1.19
				2007	\$1.27
				2006	\$0.57
				2005	\$0.49
				2004	\$0.53
				2002	\$0.01
				2000	\$0.50
				1999	\$0.40
		67-6735-27103	Refund Interest Revenue	2022	(\$13.00)
				Fund Total:	\$212,503.07



Distric	t Total:	\$212,503.07
Totals by Year:	2022	\$210,875.28
	2021	\$1,072.06
	2020	\$284.42
	2019	\$176.32
	2018	\$44.84
	2017	\$21.92
	2016	\$9.58
	2015	\$1.12
	2014	\$0.94
	2013	\$2.06
	2012	\$1.39
	2011	\$0.97
	2010	\$0.93
	2009	\$1.97
	2008	\$2.39
	2007	\$2.47
	2006	\$1.08
	2005	\$0.90
	2004	\$0.95
	2002	\$0.01
	2000	\$0.82
	1999	\$0.65



District	Fund	Account	Description	Year	Period Revenue
RIVER F	ROAD WA	ATER DISTRICT			
	67-6740	RIVER ROAD WATER DISTRICT			
		67-6740-27101	Revenue	2022	\$140,492.58
				2021	\$682.90
				2020	\$168.97
				2019	\$97.77
				2018	\$23.44
				2017	\$10.12
				2016	\$4.53
				2015	\$0.48
				2014	\$0.41
				2013	\$0.86
				2012	\$0.56
				2011	\$0.36
				2010	\$0.35
				2009	\$0.71
				2008	\$0.81
				2007	\$0.82
				2006	\$0.41
				2005	\$0.33
				2004	\$0.34
				2000	\$0.26
			_	1999	\$0.20
		67-6740-27102	Interest Revenue	2021	\$32.20
				2020	\$21.79
				2019	\$20.41
				2018	\$7.41
				2017	\$4.58
				2016	\$1.84
				2015	\$0.24
				2014	\$0.23
				2013	\$0.56
				2012	\$0.39
				2011	\$0.28
				2010	\$0.29
				2009	\$0.65
				2008	\$0.81
				2007	\$0.88
				2006	\$0.46
				2005	\$0.40
				2004	\$0.43
				2000	\$0.41
		67 6740 27402	Defined Interest Devices	1999	\$0.33
		67-6740-27103	Refund Interest Revenue	2022	(\$8.69)
				Fund Total:	\$141,573.11



District Total:		\$141,573.11
Totals by Year:	2022	\$140,483.89
	2021	\$715.10
	2020	\$190.76
	2019	\$118.18
	2018	\$30.85
	2017	\$14.70
	2016	\$6.37
	2015	\$0.72
	2014	\$0.64
	2013	\$1.42
	2012	\$0.95
	2011	\$0.64
	2010	\$0.64
	2009	\$1.36
	2008	\$1.62
	2007	\$1.70
	2006	\$0.87
	2005	\$0.73
	2004	\$0.77
	2000	\$0.67
	1999	\$0.53



District	Fund	Account	Description		Year	Period Revenue
SHANGE	RI LA WA	TER DISTRICT				
	67-6900	SHANGRI LA WATER DISTRICT				
		67-6900-27101	Revenue		2022	\$7,553.52
					2021	\$36.74
					2020	\$9.03
					2019	\$5.21
					2018	\$1.22
					2017	\$0.53
					2016	\$0.25
					2015 2014	\$0.02 \$0.02
					2014	\$0.02 \$0.04
					2012	\$0.04
					2012	\$0.02
					2010	\$0.02
		67-6900-27102	Interest Revenue		2021	\$1.74
					2020	\$1.17
					2019	\$1.10
					2018	\$0.39
					2017	\$0.24
					2016	\$0.10
					2015	\$0.01
					2014	\$0.01
					2013	\$0.03
					2012	\$0.01
					2011	\$0.01
		07 0000 07400	B ( B		2010	\$0.02
		67-6900-27103	Refund Interest Revenue		2022	(\$0.46)
				Fund	d Total:	\$7,611.01
				Distric	t Total:	\$7,611.01
				Totals by Year:	2022	\$7,553.06
					2021	\$38.48
					2020	\$10.20
					2019	\$6.31
					2018	\$1.61
					2017	\$0.77
					2016	\$0.35
					2015	\$0.03
					2014	\$0.03
					2013	\$0.07
					2012	\$0.03
					2011	\$0.03
					2010	\$0.04





District Fund Account Description Year **Period Revenue** Report Total: \$80,352,142.85 Totals by Year: 2022 \$79,683,436.42 2021 \$421,340.06 2020 \$120,003.59 2019 \$77,522.40 2018 \$21,276.42 2017 \$12,721.55 2016 \$4,654.30 2015 \$589.91 2014 \$551.59 2013 \$1,187.44 2012 \$882.96 2011 \$552.95 2010 \$565.66 2009 \$1,395.11 2008 \$1,383.29 2007 \$1,347.92 2006 \$725.25 2005 \$582.20 2004 \$596.03

(End of Report)

\$6.06

\$470.76

\$350.98

2002

2000

1999